Comparative study of Unscented and Extended Kalman Filtering methods for Stateof-Charge Estimation of Lithium-Ion Battery in EVs

Publisher: IEEE

Cite This

PDF

Mansi Samir Bhandarkar; Rutuja Jagdish Kulkarni; Tanvi Suhas Kumbhar; Milind Patankar; Prachi Mukherji All Authors

67 Full Text Views









Abstract

Document Sections

- I. Introduction
- II. 3-RC Battery Model Formulation
- III. SoC Estimation Using UKF
- IV. System Modelling and Simulation
- Results Validation and
 Simulation Analysis

Show Full Outline +

Authors Figures

References

Keywords

Metrics

Abstract:

Battery Management Systems (BMS) are one of the most important systems that manage a large number of battery cells while ensuring safe and reliable operation. Prediction of state-of-charge of the battery should be much accurate to ensure vehicle run safely and reliably. Complex chemical reactions inside the cell determine the nonlinear relationship between cells' Open Circuit Voltage(OCV) and State-Of-Charge(SoC). SoC also gets affected by temperature, charging-discharging hence it is difficult to predict. Therefore, the paper establishes a 3-RC precise model of Lithium-ion battery and proposes the Unscented Kalman Filtering(UKF) method for SoC estimation. Comparison of estimated and actual SoC is done using Simulink® as a simulation platform. The Root Mean Square Error(RMSE) and Mean Absolute Error(MAE) of UKF and the extended Kalman filter at different ambient temperatures are compared. It is found that UKF shows superior performance than EKF in all aspects.

Published in: 2021 31st Australasian Universities Power Engineering Conference (AUPEC)

Date of Conference: 28-30 September 2021

Date Added to IEEE Xplore: 16 November 2021

▶ ISBN Information:

▼ISSN Information:

Electronic ISSN: 2474-1507 Print on Demand(PoD) ISSN: 2474-1493 INSPEC Accession Number: 21299656

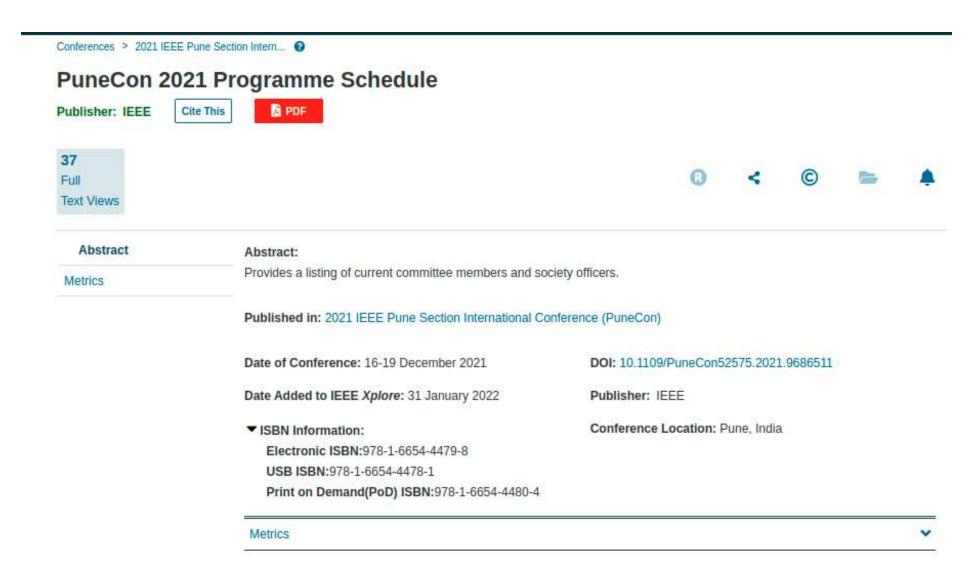
DOI: 10.1109/AUPEC52110.2021.9597772

Publisher: IEEE

Conference Location: Perth, Australia

I. Introduction

One of the major contributors to GHG emissions is the transportation sector. Newer and cleaner fuel sources with improved vehicle performance are being developed to reduce the continue reading transportation has proven to be a viable option with numerous advantages. Due to the util Sign in to Continue Reading s and the use of battery technology, EVs



Conferences > 2021 IEEE Pune Section Intern... @

Analysis of WBC, RBC, Platelets Using Deep Learning

Publisher: IEEE

Cite This



Srushti Shinde; Jui Oak; Kajal Shrawagi; Prachi Mukherji All Authors

60

Full

Text Views











Abstract

Document Sections

- I. Introduction
- II. Literature Survey
- III. Methodology
- IV. Results

Abstract:

Human blood composition is mainly described into three components which are White Blood Cell (WBCs), Red Blood Cell (RBCs) and platelets. The Complete Blood Cell (CBC)count is used to diagnose the health of a particular person. Proper identification of blood components is the major factor for various uncertainties and health issues in the human body. This paper deals with the analysis of different blood cells using the You Only Look Once (YOLO) framework and has been trained with a dataset of blood smear images taken from BCCD (Blood Cell Count and Detection). Diseases such as dengue, bone marrow disorder, thyroid condition, iron deficiency require blood cell count for the diagnosis. Ordinary methods used in the hospital laboratories require counting of blood cells manually using devices. This led to imprecise outcomes which were strenuous, slow and laborious. The proposed method focuses on obtaining better accuracy with YOLOv5 as compared to previous versions of YOLO models which is based on automatic detection, segmentation and count of each blood cell from blood smear images.

laboratories require counting of blood cells manually using devices. This led to imprecise outcomes which were strenuous, slow and laborious. The proposed method focuses on obtaining better accuracy with YOLOv5 as compared to previous versions of YOLO models which is based on automatic detection, segmentation and count of each blood cell from blood smear images. Also, Real time implementation can take place and immediately results can be sent for further diagnosis of patient. The main objective of this paper is to identify three major categories of blood cells and improved accuracy is achieved for detection and segmentation of blood cells. The outcome of the experiment on YOLO v5s concludes that highest mAP was observed for 8 batches,75 epochs with mAP value as 93%.

Published in: 2021 IEEE Pune Section International Conference (PuneCon)

Date of Conference: 16-19 December 2021 INSPEC Accession Number: 21703058

Date Added to IEEE Xplore: 31 January 2022 DOI: 10.1109/PuneCon52575.2021.9686524

▼ ISBN Information:

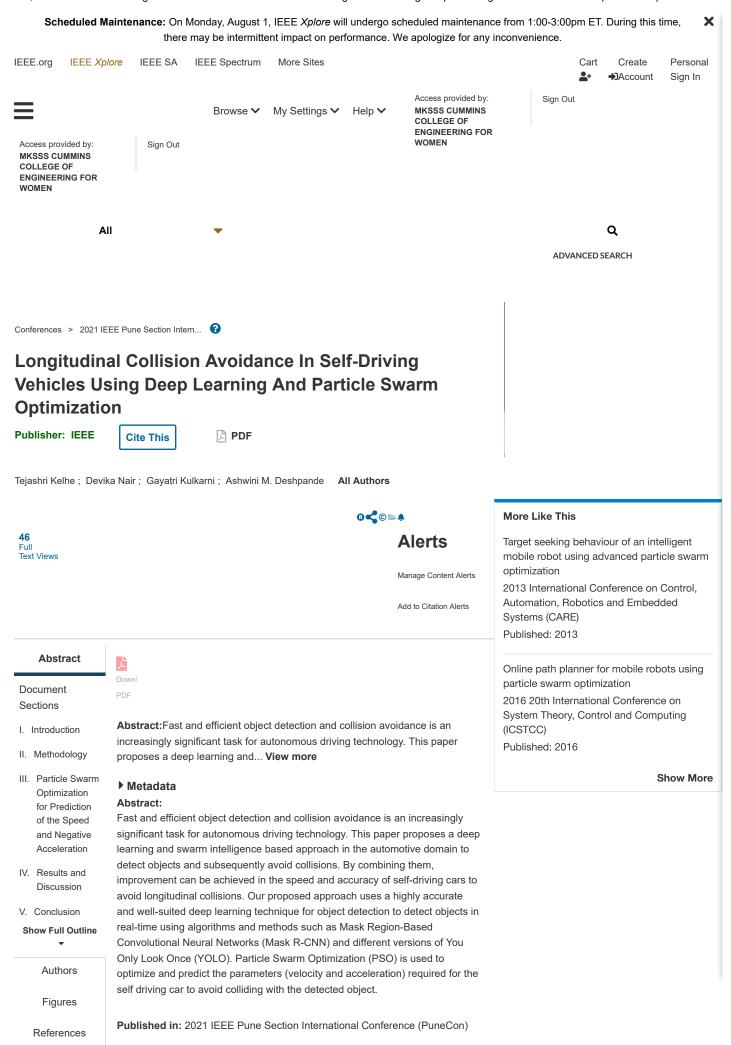
Electronic ISBN:978-1-6654-4479-8

USB ISBN:978-1-6654-4478-1

Print on Demand(PoD) ISBN:978-1-6654-4480-4

Publisher: IEEE

Conference Location: Pune, India



International Conference on the Empirical Aspects of Advancements in Science, Engineering and Technologies





CHERAN COLLEGE OF ENGINEERING, KARUR



02 July 2021 www.iardo.com



Covid-19 Detection Using Chest X-Ray

¹Amruta Pomane, ²Swaliha Sanadi, ³Aishwarya Shinde, ⁴Dr. Mrs. Megha Borase

¹Student in Electronics and Telecommunication

MKSSS's Cummins College of Engineering for Women, Pune, India

²Student in Electronics and Telecommunication

MKSSS's Cummins College of Engineering for Women, Pune, India

3Student in Electronics and Telecommunication

MKSSS's Cummins College of Engineering for Women, Pune, India

⁴Associate Professor, Electronics and Telecommunication Department

MKSSS's Cummins College of Engineering for Women, Pune, India

Abstract

COVID-19 is spreading rapidly throughout the world. As of 14 April 2020, 128,000 people died of COVID-19. As the virus spreads at a very high rate, there is a huge shortage of medical testing kits all over the world. The respiratory system is the part of the human body most affected by the virus, so the use of X- rays of the chest may prove to be a more efficient way than the thermal screening of the human body. In this paper, we are trying to develop a method that uses radiology, i.e. X-rays for detecting the novel corona virus, Along with the paper, we also release a dataset for the research community and further development extracted from various medical research hospital facilities treating COVID-19 patients. This may be useful in an inpatient setting where the present systems are struggling to decide whether to keep the patient in the ward along with other patients or isolate them in COVID-19 areas. It would also help in identifying patients with high likelihood of COVID with a false negative RT-PCR who would need repeat testing. Further, we propose the use of modern AI techniques to detect the COVID-19 patients using X-Ray images in an automated manner, particularly in settings where radiologists are not available, and help make the pro- posed testing technology scalable. We present CovidAID: COVID-19 AI Detector, a novel deep neural network based model to triage patients for appropriate testing. On the publicly available covid-chestxray-dataset [2] dataset, our model gives 90.5% accuracy with 100% sensitivity (recall) for the COVID-19 infection. We significantly improve upon the results of Covid-Net [10] on the samedatabase

Keywords—COVID-19, Computer Vision, Radiology, Deep learning

LINTRODUCTION

The sudden spike in the number of patients with COVID-19, a new respiratory virus has put unprecedented load over healthcare systems across the world.



ICT Systems and Sustainability pp 441-450 | Cite as

Text Summarization of News Articles

Tanvi Oka ☑, Prachi Patankar, Shivani Rege & Mrudul Dixit

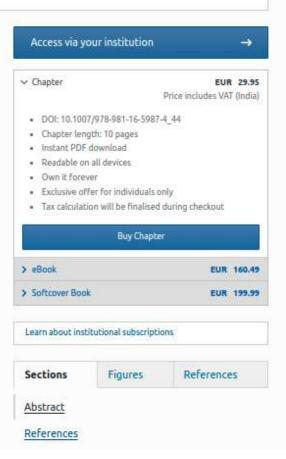
Conference paper | First Online: 04 January 2022


324 Accesses

Part of the Lecture Notes in Networks and Systems book series (LNNS, volume 321)

Abstract

Text summarization gives condensed information of long texts and documents. Extractive and abstractive are two approaches for summarizing texts. Extractive text summarization is a type of forming summary by finding out the key phrases in a text or article. These important phrases are extracted to form the summary. In this paper, we aim to carry out text summarization of texts in two foreign languages, namely English and German, and two Indian languages: Marathi and Hindi. We have considered an entire sentence in a text as a feature to be extracted to form the summary. We have summarized news articles in the above-mentioned languages. For summarization, supervised or unsupervised algorithms can be used. We aim to find performance of unsupervised algorithms, namely weighted, TextRank, and fuzzy logic for summarizing texts in the above-mentioned languages. The performance evaluation of algorithms is done using ROUGE metric.





Book series

Lecture Notes in Networks and Systems



& Editorial board

About this book series

The series "Lecture Notes in Networks and Systems" publishes the latest developments in Networks and Systems—quickly, informally and with high quality. Original research reported in proceedings and post-proceedings represents the core of LNNS.

Volumes published in LNNS embrace all aspects and subfields of, as well as new challenges in, Networks and Systems. — show all

Electronic ISSN

Print ISSN

2367-3389

2367-3370

Series Editor

Janusz Kacprzyk

About this paper



Cite this paper

Oka, T., Patankar, P., Rege, S., Dixit, M. (2022). Text Summarization of News Articles. In: Tuba, M., Akashe, S., Joshi, A. (eds) ICT Systems and Sustainability. Lecture Notes in Networks and Systems, vol 321. Springer, Singapore. https://doi.org/10.1007/978-981-16-5987-4_44

Download citation

.RIS ± .ENW ± .BIB ±

DOI

https://doi.org/10.1007/978-981-16-5987-4_44

Published Publisher Name Print ISBN

04 January 2022 Springer, Singapore 978-981-16-5986-7

Online ISBN eBook Packages

978-981-16-5987-4 Intelligent Technologies and

Robotics


Intelligent Technologies and

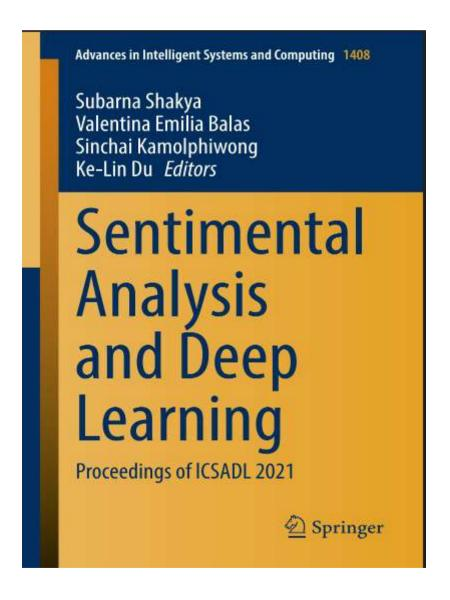
Robotics (R0)

Single-Channel Speech Enhancement in Modulation Domain Using Particle Swarm Optimization

eBook ISBN 978-981-16-5157-1

Print ISBN 978-981-16-5156-4





Editors Subarna Shakya Institute of Engineering Tribhuvan University, Pulchowk Campus Lalitpur, Nepal

Sinchai Kamolphiwong Songkla University Songkhla, Thailand Valentina Emilia Balas (1)
Intelligent Systems Research Centre
Aurel Vlaicu University of Arad
Arad, Romania

Ke-Lin Du Department of Electrical and Computer Engineering Concordia University Montreal, QC, Canada

ISSN 2194-5357 ISSN 2194-5365 (electronic) Advances in Intelligent Systems and Computing ISBN 978-981-16-5156-4 ISBN 978-981-16-5157-1 (eBook) https://doi.org/10.1007/978-981-16-5157-1

© The Editor(s) (if applicable) and The Author(s), under exclusive license to Springer Nature Singapore Pte Ltd. 2022

This work is subject to copyright. All rights are solely and exclusively licensed by the Publisher, whether the whole or part of the material is concerned, specifically the rights of translation, reprinting, reuse of illustrations, recitation, broadcasting, reproduction on microfilms or in any other physical way, and transmission or information storage and retrieval, electronic adaptation, computer software, or by similar or dissimilar methodology now known or hereafter developed.



Conference proceedings | © 2022

Innovative Data Communication Technologies and Application

Proceedings of ICIDCA 2021

Editors: Jennifer S. Raj, Khaled Kamel, Pavel Lafata

Presents research works in the field of data communication

Provides original works presented at ICIDCA 2021 held in Coimbatore, India

Serves as a reference for researchers and practitioners in academia and industry

Part of the book series: Lecture Notes on Data Engineering and Communications Technologies (LNDECT, volume 96)

24k Accesses | 5 Citations | 1 Altmetric



Innovative Data Communication Technologies and Application pp 899–913 | Cite as

Denoising of Surface Electromyography Signal Using Parametric Wavelet Shrinkage Method for Hand Prosthesis

S. H. Bhagwat ⊠, P. A. Mukherji & S. Paranjape

Conference paper | First Online: 24 February 2022

321 Accesses

Part of the <u>Lecture Notes on Data Engineering and Communications Technologies</u> book series (LNDECT, volume 96)

Abstract

sEMG signals are significantly corrupted by noise, making signal analysis challenging. This paper investigates the wavelet shrinkage-based parametric and non-parametric techniques for sEMG denoising. The sEMG signal utilized for the analysis includes an extension of the index finger. Three non-parametric thresholding methods, SURE, Universal, Minimax, and a parametric thresholding method are analyzed. Birge–Massart has been used to remove white Gaussian noise and color noise from sEMG signals. This study has considered forty-eight different wavelet functions with soft thresholding and two threshold estimation

About this paper



Cite this paper

Bhagwat, S.H., Mukherji, P.A., Paranjape, S. (2022). Denoising of Surface
Electromyography Signal Using Parametric Wavelet Shrinkage Method for Hand
Prosthesis. In: Raj, J.S., Kamel, K., Lafata, P. (eds) Innovative Data Communication
Technologies and Application. Lecture Notes on Data Engineering and Communications
Technologies, vol 96. Springer, Singapore. https://doi.org/10.1007/978-981-16-7167-8_66

Download citation

.RIS★ .ENW★ .BIB★

DOI

https://doi.org/10.1007/978-981-16-7167-8_66

Published Publisher Name Print ISBN

24 February 2022 Springer, Singapore 978-981-16-7166-1

Online ISBN eBook Packages

978-981-16-7167-8 Intelligent Technologies and

Robotics

Intelligent Technologies and

Robotics (R0)

Figures

References

Keywords

Metrics

the gap between online and offline shopping. Users can superimpose the desired electronic product sitting at home. They can also ensure how the product looks at their house. Users can also adjust the size and rotate the object to get a sense of assurance. This paper will explain marker-based and markerless techniques used in our system to place the realistic 3D model and to give a virtual try-on experience. This system will help businesses grow despite challenges caused by Covid-19. As a result, people will be in a position to maintain social distance, but using Augmented Reality technologies they will

Published in: 2021 IEEE 4th International Conference on Computing, Power

IEEE websites place cookies on your device to give you the best user experience. By using our websites, your device to give you the best user experience. By using our websites, your device to the placement of these cookies. To learn more, read our Privacy Policy.

Accept & Close

also be virtually close.

Date of Conference: 24-26 September INSPEC Accession Number:

2021 21274010

Date Added to IEEE Xplore: 02

November 2021 10.1109/GUCON50781.2021.9573688

▼ ISBN Information:

Publisher: IFFF

Electronic ISBN:978-1-7281-9951-1 Conference Location: Kuala Lumpur,

USB ISBN:978-1-7281-9950-4 Print on Demand(PoD)

ISBN:978-1-7281-9952-8


Malaysia

DOI:

Contents

I. Introduction

Augmented Reality (AR) got its recognition through the success of the game Pokemon Go [1]. Use of marker based AR technique was first seen in 2008 through a commercial ad of BMW Mini [2]. Later in the early 20's the 'virtual try on' phase came into picture to interact with live movements in the real world [3]. Apart from this, AR can be immensely applied in the cultural, historical and geographic side of environs. Looking at the ongoing Covid-19 situation, AR needs different approach in India i.e. It's just a slight boost and that's whereignstanted Continues to mers in better decision making not only in the pandemic but also in contemporary age. Wheelchair users or physically disabled people found it difficult to shop independently, interacting with the products on sale is also hard for them [5]. Keeping that in mind AR can give these individuals a new way to forget their deficiencies and shop like abled people. Taking into consideration the aspects of the shopping/retail industry if this is taken to a professional level this could be a step to milestone [6].



IEEE Personal Account

Purchase Details

Profile Information

Need Help?

Follow f in 🗑

CHANGE USERNAME/PASSWORD PAYMENT OPTIONS

COMMUNICATIONS **PREFERENCES**

US & CANADA: +1 800 678 4333

VIEW PURCHASED **DOCUMENTS**

PROFESSION AND **EDUCATION**

TECHNICAL INTERESTS

WORLDWIDE: +1 732 981

0060

CONTACT & SUPPORT

About IEEE Xplore | Contact Us | Help | Accessibility | Terms of Use | Nondiscrimination Policy | IEEE Ethics Reporting 🗹 | Sitemap | Privacy & Opting Out of Cookies

IEEE websites place cookies on your device to give you the best user experience. By using our websites, you agree to the placement of these cookies. To learn more, read our Privacy Policy.

Accept & Close





ICT Systems and Sustainability pp 95–102

Family of Friends—A Hostel Utility System

Mahima Badjate ☑, Saniya Ponkshe, Sneha Rohida, Toral Patel & Prajakta Deshpande

Conference paper | First Online: 04 January 2022

312 Accesses

Part of the <u>Lecture Notes in Networks and Systems</u> book series (LNNS,volume 321)

Abstract

The main objective and the driver force for building an android hostel management system is to increase the efficiency of how a typical hostel works while taking care of factors such as security, administration, and student portal. Parents who send their children to the hostels whether it is for education or for some different domestic reasons are concerned about their child's safety the most. Digitizing the whole process will make things easier to monitor. Being the students from information technology, we always have seen a lot of new applications being used in the college like the portal for result declaration, etc. The hostels still work in an old-fashioned manner where there goes a lot of manual energy in keeping up with the whole

Development of VOC monitoring System for Newly Painted Buildings

Wankhede Shweta, Panditrao Anagha

IEEE International Conference on Information Systems and Computer Network, Mathura 22-23 October 2021



Published in: 2021 5th International Conference on Information

Systems and Computer Networks (ISCON)

Date of Conference: 22-23 INSPEC Accession Number:

October 2021 21649449

Date Added to IEEE Xplore: 14 DOI:

February 2022 10.1109/ISCON52037.2021.9702432

India

Conference Location: Mathura,

▼ ISBN Information: Publisher: IEEE

Electronic

ISBN:978-1-6654-0341-2

DVD

ISBN:978-1-6654-0340-5

Print on Demand(PoD)

ISBN:978-1-6654-4787-4

Development of VOC Monitoring System for Newly Painted Buildings

Shweta Wankhede
Instrumentation and Control department
MKSSS's Cummins College of Engineering for Women
Pune, India
shweta.wankhede@cumminscollege.in

Anagha Panditrao
Instrumentation and Control department
MKSSS's Cummins College of Engineering for Women
Pune, India
anagha.panditrao@cumminscollege.in

Abstract— In Today's developing world with new houses and buildings which are constructed, a lot of paint is required for it, which leads to harmful emissions in the surroundings that is VOC. For instance, the construction of infrastructure is increasing day -by-day all around the world. Also, Multiple materials are required such as cement, concrete, bricks, and so on. However, to make it look like more alluring paint is required for this purpose, because nowadays, people are more attracted to charming things. Therefore, paints are used to make houses more attractive. In contrast, these paints release harmful toxic emissions in the surroundings that are VOCs. These toxic substances can cause long-term damage or acute. So, to prevent this problem we are planning to build a monitoring system which measures the harmful fumes in the

of VOC in the surrounding environment. As liquid ingredients start evaporating they release from which contains harmful VOC into the surrounding the indoor air quality is concerned with the release of the gases that are present in the surroundings.[2] This may cause the irritation of eyes nose headache and long-term damaging effects to the organs in the body.[3] The large group of chemicals that are found in many Paints that we used to build and maintain our homes and also they release the different gases in the air which we breathe.[4] The project aim is to observe the emission of the VOC compound from the paints and the coatings and to make the person get "alert" with the help of a LED.

About Us Subjects Browse Products Request a trial Librarian Resources What's New!

Home > Computer Science > Computing & IT Security > Computing Technologies and Applications > Internet of Things - Essen



Chapter

Internet of Things – Essential IoT Business Guide with Different Case Studies

By Nutan Hemant Deshmukh

Book Computing Technologies and Applications

Edition 1st Edition First Published 2021

Imprint Chapman and Hall/CRC

Pages 21

eBook ISBN 9781003166702



ABSTRACT

The new era of computing technology is what many are calling the internet of Things (IoT). The first Coca Cola vending machine was an internet-connected appliance. The IoT focuses on 5 As (anytime, anywhere, anyone, anyhow, anything) and 3 is (interconnect, intelligent, interaction). Machine to machine, machine to infrastructure, machine to environment, the Internet of Everything, the Internet of Intelligent Things or Devices, intelligent systems—call it whatever you want, but it's happening, and its potential is huge. The IoT is seen as billions of smart, connected "intelligent things" (a sort of "universal global neural network" in the cloud) that encompass every aspect of human life, and its foundation is the intelligence that embedded processing provides. The IoT consists of smart machines interacting and communicating with other machines, objects, environments, and infrastructures. As a result, huge volumes of data are being generated, and that data is being processed into useful actions that can "command and control" things to make human lives much easier and safer – and to reduce human impact on the environment. The creativity of this new era is boundless, with amazing potential to improve human lives. The chapter is an extensive reference to the

Techniques for Web Applications in the Cloud



Autoscaling Techniques for Web Applications in the Cloud

By Priya Deokar, Sandhya Arora

Book Cloud Computing Technologies for Smart Agriculture and Healthcare

Edition 1st Edition First Published 2021

Imprint Chapman and Hall/CRC

Pages

eBook ISBN 9781003203926



ABSTRACT

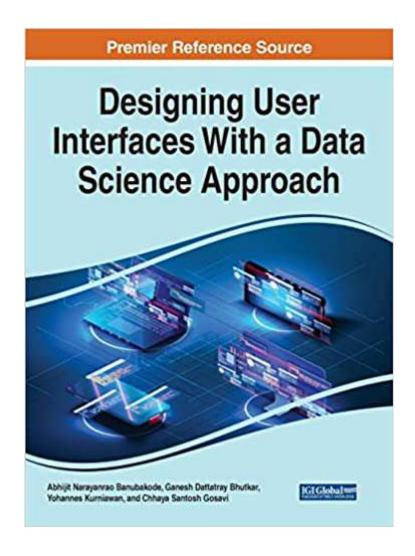
That cloud computing offers numerous benefits is the reason why lots of web applications are migrated to the cloud. Elasticity is one of the important features of the cloud that allows resources to be scaled dynamically based on resource demand. Resource scaling has to be efficiently implemented in order to meet Service Level Agreement (SLA) requirements as well as to keep the costs low. Besides, automatically provisioning resources a few minutes prior to actual demand helps maintain Quality of Service at the provider end. VM bootup time needs to be considered in auto scaling techniques.

Various techniques are studied in the literature which facilitate elasticity in the Cloud. This article provides a comprehensive view of auto scaling techniques.

Previous Chapter

Next Chapter >

Cover page



Published in the United States of America by

IGI Global Engineering Science Reference (an imprint of IGI Global) 701 E. Chocolate Avenue Hershey PA, USA 17033 Tel: 717-533-8845 Fax: 717-533-8661

E-mail: cust@igi-global.com Web site: http://www.igi-global.com

Copyright @ 2022 by IGI Global. All rights reserved. No part of this publication may be reproduced, stored or distributed in any form or by any means, electronic or mechanical, including photocopying, without written permission from the publisher. Product or company names used in this set are for identification purposes only. Inclusion of the names of the products or companies does not indicate a claim of ownership by IGI Global of the trademark or registered trademark.

Library of Congress Cataloging-in-Publication Data

Names: Banubakode, Abhijit, DATE- editor.

Title: Designing user interfaces with a data

science approach / Abhijit Banubakode, Ganesh Bhutkar, Yohannes

Kurniawan, and Chhaya Gosavi.

Description: Hershey, PA: Engineering Science Reference, [2022] | Includes bibliographical references and index. | Summary: "This book provides

chapters that demonstrate an understanding of human-computer interface

guidelines, principles and theories combined with data science

techniques investigating user-centered designs of applications across

domains while analyzing user data with a data science approach for effective and user-friendly user interfaces"-- Provided by publisher.

Identifiers: LCCN 2021047656 (print) | LCCN 2021047657 (ebook) | ISBN

9781799891215 (h/c) | ISBN 9781799891222 (s/c) | ISBN 9781799891239 (eISBN)

Subjects: LCSH: User interfaces (Computer systems)

Classification: LCC QA76.9.U83 H344 2022 (print) LCC QA76.9.U83 (ebook)

IDDC 005.4/37-dc23/eng/20211120

LC record available at https://lccn.loc.gov/2021047656

LC ebook record available at https://lccn.loc.gov/2021047657

This book is published in the IGI Global book series Advances in Systems Analysis, Software Engineering, and High Performance Computing (ASASEHPC) (ISSN: 2327-3453; eISSN: 2327-3461)

British Cataloguing in Publication Data

A Cataloguing in Publication record for this book is available from the British Library.

All work contributed to this book is new, previously-unpublished material. The views expressed in this book are those of the authors, but not necessarily of the publisher.

For electronic access to this publication, please contact: eresources@igi-global.com.

Disease Prediction System Using Image Processing and Machine Learning in COVID-19

Sonal Raju Shilimkar

MKSSS's Cummins College of Engineering, India

Varsha Pimprale

MKSSS's Cummins College of Engineering, India

Chhaya R. Gosavi

https://orcid.org/0000-0002-2348-0698
MKSSS's Cummins College of Engineering, India

ABSTRACT

Diseases such as cancers, pneumonia, and COVID really need to be detected at the right time. If early detection and treatment of such diseases get started as soon as possible, then, probably, patients can be cured completely. Early detection of such diseases is very important, and early-stage imaging can be done based on x-rays, mammography reports, or pathological reports. The purpose of this system is to provide predictions for the different major diseases like cancer and some general occurring diseases. Image processing along with machine learning techniques made it possible to find the chances of occurrence of cancer/tumor/lump in the human body. As per the predicted probability, a patient can make an early decision by discussing it with doctors. The system will predict the most possible disease based on the given symptoms and precautionary measures required to avoid the progression of disease. It will also help doctors analyze the pattern of presence of diseases in the society.

DOI: 10.4018/978-1-7998-9121-5.ch007



Human Factors in Autonomous Driving Systems

A User Perspective

By Neeta Maitre, Neeraj Hanumante

Book <u>Autonomous Driving and Advanced Driver-Assistance Systems (ADAS)</u>

 $\underline{(https://www.taylor francis.com/books/mono/10.1201/9781003048381/autonomous-driving-advanced-driver-assistance-systems-adas?)}$ refld=61637609-7be4-4758-8fe3-86ab16e2bbff&context=ubx)

Edition 1st Edition First Published 2021 CRC Press Imprint

8 Pages

eBook ISBN 9781003048381



Share

ABSTRACT

< Previous Chapter (chapters/edit/10.1201/9781003048381-18/legal-issues-surrounding-cyber-security-privacy-automated-vehicle-rakesh-kumar-chopraabhijeet-srivastava?context=ubx)

 $Next\ Chapter\ {\succ}\ (chapters/edit/10.1201/9781003048381-20/anticipating-legal-issues-associated-cyber-security-privacy-automated-driving-systems-india-sujata-privacy-automated-driving-systems-india-sujata-privacy-automated-driving-systems-india-sujata-privacy-automated-driving-systems-india-sujata-privacy-automated-driving-systems-india-sujata-privacy-automated-driving-systems-india-sujata-privacy-automated-driving-systems-india-sujata-privacy-automated-driving-systems-india-sujata-privacy-automated-driving-systems-india-sujata-privacy-automated-driving-systems-india-sujata-privacy-automated-driving-systems-india-sujata-privacy-automated-driving-systems-india-sujata-privacy-automated-driving-systems-india-sujata-privacy-automated-driving-systems-india-sujata-privacy-automated-driving-systems-india-sujata-privacy-automated-driving-systems-india-system-syst$ bali-shamneesh-sharma?context=ubx)

Human factors in autonomous driving systems: A user perspective

Dr Neeta Maitre

Cummins College of Engineering for Women, Pune, India orcid.org/0000-0003-3021-8257

Neeraj Hanumante

Indian Institute of Technology Bombay, Mumbai, India orcid.org/0000-0002-6693-0548

CONTENTS

17.1 Introduction	xviii
17.2 Levels of automation	xviii
17.3 ADS Essentials	. xix
17.3.1 Design Principles	xix
17.3.2 Benefits and Concerns	xxi
17.4 Psycho-social aspects of ADS	xxiii

Keywords: ADS, human factors, levels of automation, design principles, user perspective

Automated driving systems (ADS) are the systems which work with little or no human assistance. It is the human factor that affects the usage of autonomous vehicles. This chapter aims to narrate the types of autonomous systems designs and human facets related to them. Interaction of users with autonomous vehicles has multiple dimensions, namely - robotics, psychology, social, policy and economics. Amongst these components, the psychology and social components of user interaction is critical from ADS development and acceptance point of view. Technological advancements, associated with assistance to drivers, reduce distractions and improve safety but trust in these technologies for augmenting driver capabilities is a must. Enhancement of drivers' self-awareness and potential distraction awareness associated with technology can be achieved through cognitive engineering principles. Successful deployment of ADS can help to improve mental health and social well-being in the local environment. It requires an effective collaboration between manufacturers and governments (local and central), that can provide the best suitable automated driving system. This chapter discusses these aspects in detail and in the process, underlines the criticality of the human-centric nature of ADS during its usage.

17.1 INTRODUCTION

ADS are being developed since the 1920s. The technology has seen its evolution through transmission of guiding signals, image processing algorithms like Cart's Vision algorithm, Blocks World planning method, bifocal camera systems, EMSVision autonomy system. With the overall development of technological know-how specifically related to computer technology, this development process accelerated. However, in addition to the technological dimension, the ADS also has an equally crucial human dimension. The human dimension encompasses both the elements of the automated road transport system -- an ADS user as well as the non-ADS users of the road. In this chapter, the human factors in the ADS from a users' perspective are discussed. The broad question being investigated here is how do users



Low-Resource Language Document Summarization: A Challenge

By Pranjali Deshpande, Sunita Jahirabadkar

Book Data Science

Edition

1st Edition

First Published

2022

Imprint

Chapman and Hall/CRC

Pages

5

eBook ISBN

9781003283249

You do not have access to this content Please click 'Get Access' button to see institution have access to this content.

GET ACCESS

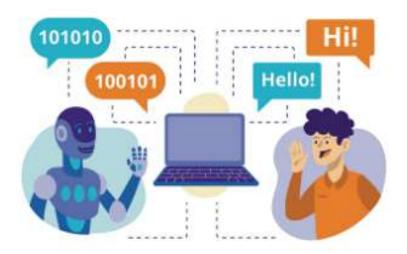
To purchase a print version of this boo use or request an inspection copy >>

GO TO ROUTLEDGE.COM

00

Share

Type @ to insert



Sub. Code: 3170723

Natural Language Processing

AS PER NEW SYLLABUS - GTU - SEM VII (CE/CSE) Professional Elective - VI

- . Simplified & Conceptual Approach
- . Solved GTU Question Paper Winter 2021



Pranjali Deshpande Soudamini Patil



Home > Environment & Agriculture > Agriculture & Environmental Sciences > Agriculture > Cloud Computing Technologies for \$ in Agriculture - A Review



Sensor Applications in Agriculture - A Review

By Jyoti Lagad, Sandhya Arora

Book Cloud Computing Technologies for Smart Agriculture and Healthcare

Edition 1st Edition First Published 2021

Imprint Chapman and Hall/CRC

15 Pages

9781003203926 eBook ISBN



ABSTRACT

Today's agribusiness is more information-focused, more adaptive to technology, and more evolving than ever. The rapid revolution in IoT-based innovations is changing the agriculture sector and moving agribusiness from factual to quantitative methodologies. Such progressive changes are creating new challenges and opportunities in agriculture. This article features the capabilities of smart agriculture using IoT and wireless sensors. For example, it discusses how the primitive farm practices are changing by integrating and implementing sensor applications. Major agriculture applications using wireless sensors, information communication technologies, and IoT are analyzed in detail. The sensors which are used in various agriculture operations like irrigation, land preparation, land protection, weed management, nutrition management, planting, harvesting, etc are listed. Also, the advancements in farm management with the help of unmanned aerial vehicles and remote sensing to determine the area under cultivation, to determine the relative health of agriculture fields, to estimate agriculture yield, and to strategize plantation and irrigation design and watershed management are discussed in detail.

Home > Computer Science > Computing & IT Security > Computing Technologies and Applications > Research Issues in IoT



Chapter

Research Issues in IoT

By Sayali A. Sapkal, Sandhya Arora

Book Computing Technologies and Applications

Edition 1st Edition

First Published 2021

Imprint Chapman and Hall/CRC

Pages 9

eBook ISBN 9781003166702



Share

ABSTRACT

The Internet of Things (IoT) is the next step of the evolution of the Internet in which huge numbers of "things", including sensors, actuators, and processors, are networked to provide high-resolution data on their settings and isometrics a degree of control over it. IoT is changing the state radically by beginning an essential role in current trends and uses emerging technologies consist of heterogeneous communication devices. Lack of resources and mechanism restricts the implementation of IoT in a full phase. Technical issues related to interoperability and scalability, as billions of heterogeneous devices will be connected should be resolved. Big challenge for business people as how to invest in the IoT as well as major social, legal and ethical issues that include security and privacy of data collection, which must be resolved.

Due to differences in terminology by different authors, many recent surveys of the IoT include a section on research challenges but the fact is that different research challenges cannot be completely separated from each other, and also it is the fact that they can be described at different levels in detail. IoT design can be treated as one of level of research challenge, but this includes a number different research challenges such as scalability, architecture, interoperability. Each of these research challenges may include other research challenges such protection, security, privacy and safety. As the future IoT will be a multi-technology infrastructure, multi-industry, multi-national, this article reviews the global tuning efforts that are ongoing to facilitate its worldwide creation and adoption. Hence it becomes necessary to do more survey on research issues in IOT for current scenario.



Convolutional Neural Network and Its Advances: Overview and Applications

By Jyoti S. Raghatwan, Sandhya Arora

Book Computing Technologies and Applications

Edition 1st Edition

First Published 2021

Imprint Chapman and Hall/CRC

Pages 19

eBook ISBN 9781003166702



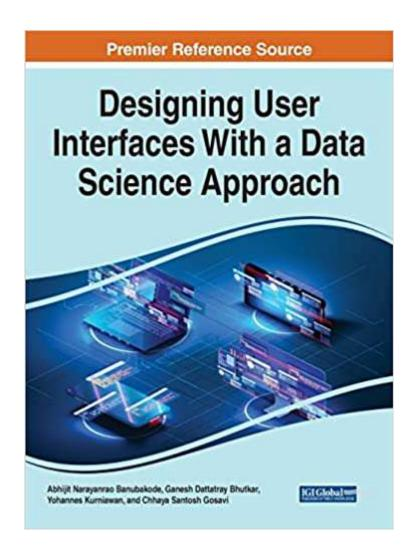
Share

ABSTRACT

For the last few years, deep learning has become an area of interest for academicians and researchers. Convolutional neural network (CNN) is one of the deep neural networks that shows excellent performance in more areas than the classical machine learning methods and is the most powerful and popular deep necural network. CNN uses different building blocks like convolution layers, pooling layers, and fully connected layers to automatically learn features through backpropagations. This chapter focuses on basic concepts and understanding of CNN elements and commonly used CNN architectures and learning algorithms. Various parameters like activation function, loss function, regularization, optimization, number of layers, and layer design affect the performance of CNNs. Hence, we summarize recent enhancement of CNNs by considering all these aspects. CNN shows its excellence in areas like computer vision, natural language processing, speech processing, and radiology. Based on various scenarios, different dimensions of convolutions like one-dimensional, two-dimensional, and multi-dimensional CNN are used. This chapter details such applications of CNN in various domains. Further, the chapter discusses some common issues and future research directions in the field of CNN. The aim of this chapter is to provide a detailed understanding of CNN with its advances and applications, which will help researchers further develop applications in the field of CNN.

"Social Network Mining, Analysis, and Research Trends: A Case Study"

Cover page



Content page

Published in the United States of America by

IGI Global

Engineering Science Reference (an imprint of IGI Global)

701 E. Chocolate Avenue Hershey PA, USA 17033 Tel: 717-533-8845 Fax: 717-533-8661

E-mail: cust@igi-global.com Web site: http://www.igi-global.com

First Page

Copyright © 2022 by IGI Global. All rights reserved. No part of this publication may be reproduced, stored or distributed in any form or by any means, electronic or mechanical, including photocopying, without written permission from the publisher. Product or company names used in this set are for identification purposes only. Inclusion of the names of the products or companies does not indicate a claim of ownership by IGI Global of the trademark or registered trademark. Library of Congress Cataloging-in-Publication Data

Names: Banubakode, Abhijit, DATE- editor.

Title: Designing user interfaces with a data

science approach / Abhijit Banubakode, Ganesh Bhutkar, Yohannes

Kurniawan, and Chhaya Gosavi.

Description: Hershey, PA: Engineering Science Reference, [2022] | Includes

bibliographical references and index. | Summary: "This book provides

chapters that demonstrate an understanding of human-computer interface

guidelines, principles and theories combined with data science

techniques investigating user-centered designs of applications across

domains while analyzing user data with a data science approach for effective and user-friendly user interfaces" -- Provided by publisher.

Identifiers: LCCN 2021047656 (print) | LCCN 2021047657 (ebook) | ISBN

9781799891215 (h/c) | ISBN 9781799891222 (s/c) | ISBN 9781799891239 (eISBN)

Subjects: LCSH: User interfaces (Computer systems)

Classification: LCC QA76.9.U83 H344 2022 (print) LCC QA76.9.U83 (ebook)

IDDC 005.4/37-dc23/eng/20211120

LC record available at https://lccn.loc.gov/2021047656

LC ebook record available at https://lccn.loc.gov/2021047657

This book is published in the IGI Global book series Advances in Systems Analysis, Software Engineering, and High Performance Computing (ASASEHPC) (ISSN: 2327-3453; eISSN: 2327-3461)

British Cataloguing in Publication Data

A Cataloguing in Publication record for this book is available from the British Library.

All work contributed to this book is new, previously-unpublished material. The views expressed in this book are those of the authors, but not necessarily of the publisher.

For electronic access to this publication, please contact: eresources@igi-global.com.

Social Network Mining, Analysis, and Research Trends: A Case Study

Abhijit Banubakode

https://orcid.org/0000-0003-4389-0026
MET Institute of Computer Science, India

Chhaya Gosavi

https://orcid.org/0000-0002-2348-0698 MKSSS's Cummins College of Engineering, India

Meghana Satpute

University of Texas at Dallas, USA


ABSTRACT

Social media has altered the way we interact with the world around us. Social media usage has taken the world by storm the previous couple of years, and the wide variety of users has grown manifold. The analysis of social networks has been given special attention in recent years, mainly because of the success of online social networks and media sharing sites. In intelligence management, social structures need to be revealed to see social behaviour and social change based on the interactions that have taken place between the social members. Social network mining is very important because of various reasons. For example, studying and analysing social networks allows us to understand social behaviours in different contexts. In addition, by analysing the roles of the people involved in the social network, we can understand how information and opinions spread within the network, and who are the most influential people. This chapter presents a methodical review of social media and mining by applying data mining algorithms to study social networks.

DOI: 10.4018/978-1-7998-9121-5.ch010

"Social Network Mining, Analysis, and Research Trends: A Case Study"

Cover page



Content page

Published in the United States of America by

IGI Global

Engineering Science Reference (an imprint of IGI Global)

701 E. Chocolate Avenue Hershey PA, USA 17033 Tel: 717-533-8845 Fax: 717-533-8661

E-mail: cust@igi-global.com Web site: http://www.igi-global.com

First Page

Copyright © 2022 by IGI Global. All rights reserved. No part of this publication may be reproduced, stored or distributed in any form or by any means, electronic or mechanical, including photocopying, without written permission from the publisher. Product or company names used in this set are for identification purposes only. Inclusion of the names of the products or companies does not indicate a claim of ownership by IGI Global of the trademark or registered trademark. Library of Congress Cataloging-in-Publication Data

Names: Banubakode, Abhijit, DATE- editor.

Title: Designing user interfaces with a data

science approach / Abhijit Banubakode, Ganesh Bhutkar, Yohannes

Kurniawan, and Chhaya Gosavi.

Description: Hershey, PA: Engineering Science Reference, [2022] | Includes

bibliographical references and index. | Summary: "This book provides

chapters that demonstrate an understanding of human-computer interface

guidelines, principles and theories combined with data science

techniques investigating user-centered designs of applications across

domains while analyzing user data with a data science approach for effective and user-friendly user interfaces" -- Provided by publisher.

Identifiers: LCCN 2021047656 (print) | LCCN 2021047657 (ebook) | ISBN

9781799891215 (h/c) | ISBN 9781799891222 (s/c) | ISBN 9781799891239 (eISBN)

Subjects: LCSH: User interfaces (Computer systems)

Classification: LCC QA76.9.U83 H344 2022 (print) LCC QA76.9.U83 (ebook)

IDDC 005.4/37-dc23/eng/20211120

LC record available at https://lccn.loc.gov/2021047656

LC ebook record available at https://lccn.loc.gov/2021047657

This book is published in the IGI Global book series Advances in Systems Analysis, Software Engineering, and High Performance Computing (ASASEHPC) (ISSN: 2327-3453; eISSN: 2327-3461)

British Cataloguing in Publication Data

A Cataloguing in Publication record for this book is available from the British Library.

All work contributed to this book is new, previously-unpublished material. The views expressed in this book are those of the authors, but not necessarily of the publisher.

For electronic access to this publication, please contact: eresources@igi-global.com.

Chapter 10

Social Network Mining, Analysis, and Research Trends: A Case Study

Abhijit Banubakode

https://orcid.org/0000-0003-4389-0026
MET Institute of Computer Science, India

Chhaya Gosavi

https://orcid.org/0000-0002-2348-0698
MKSSS's Cummins College of Engineering, India

Meghana Satpute

University of Texas at Dallas, USA

ABSTRACT

Social media has altered the way we interact with the world around us. Social media usage has taken the world by storm the previous couple of years, and the wide variety of users has grown manifold. The analysis of social networks has been given special attention in recent years, mainly because of the success of online social networks and media sharing sites. In intelligence management, social structures need to be revealed to see social behaviour and social change based on the interactions that have taken place between the social members. Social network mining is very important because of various reasons. For example, studying and analysing social networks allows us to understand social behaviours in different contexts. In addition, by analysing the roles of the people involved in the social network, we can understand how information and opinions spread within the network, and who are the most influential people. This chapter presents a methodical review of social media and mining by applying data mining algorithms to study social networks.

DOI: 10.4018/978-1-7998-9121-5.ch010



ICETET-2021

07th - 08th July 2021

Virtual Conference

International Conference on

Emerging Trends in Engineering

and Technology

Organized By

Department of Mechanical Engineering,
Sandip Institute of Engineering and Management, Nashik

in Association with

Institute For Engineering Research and Publication (IFERP)

Emerging Trends in Engineering and Technology

Nashik, Maharashtra, 07th & 08th, July 2021

An insight into the technologies required for building an AI based Help Desk

Prachee Adoni, Computer Department, MKSSS's Cummins College of Engineering for Women, Pune, India Aishwarya Tonpe, Computer Department, MKSSS's Cummins College of Engineering for Women, Pune, India Esha Chiplunkar, Computer Department, MKSSS's Cummins College of Engineering for Women, Pune, India Sumedha Joshirao, Computer Department, MKSSS's Cummins College of Engineering for Women, Pune, India Varsha Pimprale, Computer Department, MKSSS's Cummins College of Engineering for Women, Pune, India

Abstract:--

A help desk is a platform to build a huge customer base as well as maintain the good will of the company in the customer's minds. It helps the company to identify the various issues with their solutions, the customer feedback, along with the problems arising while the IT vendors are trying to develop solutions. The help desk receives a number of queries from the clients as well as IT vendors each day, and hence it becomes very difficult for the people responsible for handling the help desk to manage and process all the requests received. Hence, we have created a solution which automates this process and ensures the processing of all the requests with minimum wastage of time. Our solution consists of an Artificial Intelligence (AI) based chatbot, which would be hosted on the company's website and an email automation system. The chatbot would ensure that all the primary customer queries like the information of basic product information would be handled at the website level, thus reducing the load of emails received to the company. The email automation system would ensure that all the incoming emails would be answered in a timely manner and without human intervention. Also, we are providing a User Interface (UI) where all the email logs would be visible to the concerned authorities and thus they can have a full control over the functioning of the system Thus, our solution aims at reducing human costs incurring to the company and targeting maximum customer satisfaction using applications of Artificial Intelligence, Natural Language Understanding (NLU), Natural Language Processing (NLP), Optical Character Recognition (OCR) etc.

Index Terms

AI, help desk, chatbot, email, Python, OCR, database

ICETET-2021 ISBN: 978-81- 951120- 3-6

Organized by

Department of Mechanical Engineering, Sandip Institute of Engineering and Management, Nashik

In Association with

Institute For Engineering Research and Publication (IFERP)

Disruptive Technology, Industry 4.0, Advances in Management, Information Technology, and Social Science

Editors: Lopamudra Ghosh Amna Mirza **Nasser Khalufi** Sayan Chakraborty Chandra Shekhar Singh

Role of Information and Communication Technology in Retail Innovativeness

Horsley Solomon P

Head, Dept of Electronics Science Srm Arts and Science College

Mrs. Ratnaprabha Ravindra Borhade

Assistant Professor,
Dept. of Electronics and Telecommunication,
MKSSS's Cummins College of Engineering for Women,
Pune- 411052,
ratnaprabha.borhade@cumminscollege.in

Dr. Shital S. Barekar
Assistant Professor,
Dept. of Computer Engineering,
MKSSS's Cummins College of Engineering for Women
Pune-41105, sheetal.barekar@cumminscollege.in

Abstract

Retailers need to operate within competitive environment so that innovations could become the source for sustainable competitive edge. Studies have been done for exploring the connection between the retail innovativeness and technological advancements and solutions of information and communication which are implemented by the store chains. Also, the researchers have tried to test existence of prominent differences in the perception of the consumers and the behavioural intentions that exist between the retailers who may be perceived as the high innovators and the ones considered to be low innovators. Resultantly, the differences between consumer behaviours are considered to be low and high innovators which may be understood through strong relation between the retail innovativeness and technologies implemented by stores. Innovation and the advancements in ICT cause prominent and constant changes in retail sector. It has become a very crucial part of operations of the retail companies and they also influence the success of these stores.

Keywords: ICT, retail innovations, consumer behaviour

I. Introduction

The advancements and innovations in the Information Communication Technologies cause a good number of changes in retail industry. It has become quite crucial for operations in the retail sector and it also has a huge impact on the success of the retail companies. The retailers need to understand the technological advancements and they also need to manage the retail opportunities as well as challenges for staying competitive in digital retail market. Therefore, studies have been done for discussing the impact of ICT on retail sector and also shows the

Print ISBN: 978-93-5547-069-0, eBook ISBN: 978-93-5547-070-6

Study on Seizure Detection from the Features of EEG Signals

Anita Patil1*

DOI: 10.9734/bpi/naer/v16/3414F

ABSTRACT

Determining a seizure is essential in order to support the diagnosis and treatment of an epileptic patient. The objective of this work is to automatically detect the epileptic seizures in a patient from EEG signal. As compared to different biological signals like PET, MEG, MRI and fMRI, the EEG signal is found to be more advantageous. The recorded EEG signal was first preprocessed. Features of the EEG signal were then obtained and finally it was classified into seizure or normal on the basis of the calculated features. The results were compared among the features like Mean, PSE (Power Spectral Entropy), variance and energy and the best performing features were selected. Weighted combinations of these features were obtained in order to confirm a robust feature vector. In this paper, we propose a weighted combination of variance and energies (in two particular frequency bands), resulting in a composite feature. We set a threshold for this composite feature, on the basis of which, a given EEG signal can be classified into a normal or a seizure sequence. The proposed composition of features gives up to 96.5% accuracy.

Keywords: EEG; seizures; mean; variance; PSE; Energy.

1. INTRODUCTION

In the treatment of patients having psychological disorders, monitoring their brain activity becomes very essential. Keeping the statistical record regarding frequency of occurrence and duration of epileptic seizures in such patients is beneficial. Seizure is an uncontrolled malfunctioning of brain resulting in a physical paroxysm, abnormal physical signs, hallucinations or a combination of multiple symptoms. The type of symptoms and seizures depend on where the abnormal electrical activity takes place in the brain, its cause and other factors as patient's age and his/her general health conditions. Long term fevers, genetic disorder, severe injuries, tumors or mal-development of the brain are the common causes of seizures [1]. The epileptic detection in most previous research suffers from low power and unsuitability for processing large datasets. Therefore, a computerized epileptic seizure detection method is highly required to eradicate the aforementioned problems, expedite epilepsy research and aid medical professionals. In this work, we propose an automatic epilepsy diagnosis framework based on the combination of multi-domain feature extraction and nonlinear analysis of EEG signals [2].

In order to detect the seizure, the first step is to capture the brain activity through electrical signal. There are different techniques for capturing brain information such as magneto-encephalogram (MEG), Positron Emission Tomography), functional Magnetic Resonance Imaging (fMRI), Electroencephalograph (EEG) etc. The EEG is a non-invasive technique to capture the brain activities. Its set up is compact, tolerable to the movement of patient, cost effective and most importantly, it has high temporal resolution. Due to these advantages of EEG over other techniques, it is popularly used for studying brain activities. As the EEG signal is highly nonlinear and nonstationary, the traditional Fourier analysis which expands signals in terms of sinusoids cannot appropriately represent the amplitude contribution from each frequency value [3].

¹Department of Electronics and Tele-Communication, Cummins College of Engineering for Women, Pune, India. *Corresponding author: E-mail: anita.patil@cumminscollege.in;



More Like This

Date Added to IEEE Xplore: 03 21414248

November 2021

Down!

ISBN Information:

10.1109/ICCCNT51525.2021.9579856

Conference Location: Kharagpur,

Electronic ISBN:978-1-7281-8595-8

Print on Demand(PoD) ISBN:978-1-7281-8596-5 Publisher: IEEE

India

DOI:

Sushila Shelke

Department of Computer Engineering College of Engineering Pune, Savitribai Phule Pune University, Pune, India

Department of Computer Engineering Cummins College of Engineering for Women, Pune, Savitribai Phule Pune University, Pune, India

Vahida Attar

Department of Computer Engineering College of Engineering Pune, Savitribai Phule Pune University, Pune, India

Contents

I. Introduction

Exploding various social networking websites (e.g., Twitter, Facebook, Reddit) leads to a high impact on news and information propagation. According to social network statistics, around the globe, there are 3.78 billion users on social media, equal to 48% of the current population [1]. Stories or news related to politics, economy, social, scientific are uploaded continuously and spread rapidly in social networks shows a close real-time view of events or incidences that happened around the world. A social network helps the public connect to the world, have smooth and faster access to live updates, and help others. Even though it has many advantages, the social network presents challenges Stigneriitying Othretipræcisieandorfgposts, identifying the user who propagates bogus messages like a rumor or fake news [2]. Original material or posts are frequently tampered with by malicious users and disseminated quickly around the internet. Due to these successive moderations, the meaning of the initial post changes in the wrong way. In the rapid diffusion of such news, bots play an important role, where bots are the automatic programs that share fake news with a very high frequency than usual social media users [3]. Fake news and rumor are used alternatively in the literature, but there is a difference in the terms. Misinformation is a bulletin story that is verifiably false and written intentionally to mislead the users [4].

Sushila Shelke Department of Computer Engineering College of Engineering Pune, Savitribai Phule Pune University, Pune, India Department of Computer Engineering Cummins College of Engineering for Women, Pune, Savitribai Phule Pune University, Pune, India Vahida Attar Department of Computer Engineering College of Engineering Pune, Savitribai Phule Pune University, Pune, India Figures






BITS
Best Innovative Teaching Strategies

PROCEEDINGS OF THE

BEST INNOVATIVE TEACHING STRATEGIES





EDITORS

- DR NIRANKUSH DUTTA
- DR MEETHA V SHENOY

ASSOCIATE EDITORS

- PROF. PUSHP LATA
- DR TAMALI BHATTACHARYYA
- DR MUHAMMED AFZAL P
- DR KRISHNA ETIKA

Organized by
Teaching Learning Centre
BITS Pilani - Pilani Campus



Contents

Messa	age from the Vice Chancellar DUTG DU	
Messa	age from the Vice Chancellor, BITS Pilani	in
Messa	age from the Director, BITS Pilani (Pilani Campus)	IX
Confe	age from Conference Chairs	X
Confe	erence Convenerserence Organising Committee	··· XI
Confe	erence Organising Committee	VIII
Invite	erence Advisory Committee	viv
valec	dictory Chief Guest	vvii
		AAII
	Innovative Pedagogical Practices	
*	Design Education for First Year University Undergraduates	3
*	Personality and Social Behaviour as Influencers of Happiness in Students of Higher Educational Institutions: An Exploratory Study	
	Demo-Based Learning: An Effective Teaching-Learning Pedagogy in STEM Education	12
*	Transforming the Traditional Indian English Teaching Classroom into Skill-Based Teaching	17
*	Global Virtual Exchange as a Sustainable Higher Education Practice: Developing Innovative Teaching and Learning Strategies Using Online Collaboration among Four International Universities	
*	Active Learning in Higher Education by SOLO Taxonomy	25
*	Mapping Pedagogical Tools to Cognitive Processes for Effective Learning Design for Post-millennials	
*	Unmuting the Mute: Turning Challenges into Opportunities	
	Impact of Innovative Teaching Strategies	
*	A Cross-Disciplinary Teaching Approach on Transformational Learning for Multidisciplinary	
*	Social Contributory Micro-learning Activities Motivate Learners to Pursue Higher Order Learning Outcomes	53
*	Innovations in Pedagogy, Student's Assessment, Technology: An Approach to Build a Responsible Citizen and a Better Society	58
*	The Challenges and Implications of Developing English Speaking Skills Using Task-Based Approach	62
*	Assessing the Understanding Level of Students for the Computer Programming Course through MATLAB: A Case Study of a Working Professional Student	67
*	Content Analysis of Research on Blended Learning in Higher Education in India: Current Progress and Future Directions	72
*	Employing Collaborative Problem-Based Learning for an Immersive Online Experience in an Undergraduate Bioinformatics Course	77
	A Survey of Issues Faced by Prospective Engineering Students in Contextual Usage	82

Demo-Based Learning: An Effective Teaching-Learning Pedagogy in **STEM Education**

Vaishali Upadhye1* and Swati Madhe2

1,2MKSSS's Cummins College of Engineering for Women, Karvenagar, Pune 1*vaishali.upadhye@cumminscollege.in, 2swati.madhe@cumminscollege.in

ABSTRACT

A figure is worth a thousand words when explaining a topic. Demonstration of a theoretical concept taught is worth a thousand figures. STEM (Science, Technology, Engineering & Mathematics) education involves understanding concepts/processes which have complex dynamics, speed, procedures, transformations etc. Such topics are difficult to visualise through just text or static figures. So there is a need to develop an appropriate teaching methodology for better learning of such concepts. This paper presents demo-based learning as an effective teaching-learning pedagogy in STEM education. Demo-based learning involves demonstrations of various theoretical processes/procedures/skills using animated video clips, simulation software and actual demo of prototypes/instruments. Demonstrations help students to understand things that are difficult to visualise. In this paper, the authors have experimented with the use of demo-based learning to teach courses in Instrumentation and Control Engineering curriculum. The activity was implemented in the classroom. The feedback of the students was taken to test the efficacy of the method used. The study shows that the student found the activity interesting and it promoted more student engagement. It is found that the students could do their assignments with confidence. This method of teaching has a lifetime learning impact which helps students to easily incorporate the theory concepts in real-time applications.

Keywords: STEM, teaching pedagogy, demo-based learning, skill enhancement

Introduction

In STEM education, the purpose is to educate students in the fields of science, technology, engineering and mathematics using an interdisciplinary and applied approach. STEM integrates these fields into an integrated learning paradigm based on real-world applications. The conventional teaching method is monotonous. Active participation of students in classroom activities is limited. The students are left with merely listening to lectures continuously (Senthilkumar et al, 2017). To implement STEM education effectively, there is a need to use modern teaching pedagogies. Through this, working in a team, interaction and interdisciplinary skills of the students get developed (Raju et al, 2000). This will also help in the readiness of graduate engineers for industry. Advancement in technology has greatly contributed towards development of innovative techniques and tools. Teachers all over the world have been using teaching pedagogies like flipped classroom, think pair share, peer instruction, project-based learning, problembased learning, case study-based learning, demo-based learning, activity-based learning (role play, crossword, quiz, etc) so that there is an improvement in the teaching-learning process. The authors of this paper have implemented demo-based learning teaching pedagogy for effective teaching and learning. In the paper, the definition of demobased learning, various modes for implementing this teaching pedagogy, experimentation has been done, the observations and the impact analysis have been presented. Over the last few years, there have been many instances where concerns regarding the quality of engineering education were raised (Kumar et al, 2018; Sujatha, 2017; Press Trust of India, 2016). The author of (Kumar et al, 2018) has experimented on, teaching learning pedagogies like collaborative learning, peer learning, technology enabled learning and participative learning. Information and Communication technology (ICT) based teaching technique which included video lecturing, discussion forums, different assessment patterns was used by the author of (Reddy et al, 2014). The paper also speaks about industry partnership courses. In (Kavitha et al, 2018), the author used collaborative learning for teaching programming courses. Through this exercise significant improvement was observed in the knowledge, learning level, and overall productivity of the students. With the use of peer learning teaching pedagogy, the author of (Boud et al, 2005) found improvement in the skill set of the students in the research domain. Through this activity, the students could learn

PAPER • OPEN ACCESS

Novel Micro flow Sensor for Air Purge Method to Monitor the State of Charge of Lead Acid Battery

To cite this article: Yashwant Adhav et al 2022 J. Phys.: Conf. Ser. 2327 012004

View the <u>article online</u> for updates and enhancements.

You may also like

- Experimental investigation of the dielectric properties of soil under hydraulic loading Tilman Bittner, Thierry Bore, Norman Wagner et al.
- Degradation mechanism and life prediction of tailings and waste rock aggregate geopolymer concrete under freeze-thaw corrosion

Qi Sun, Botao Li, Hui Wang et al.

 Central charge for the integrable higherspin XXZ model
 H Johannesson



Journal of Physics: Conference Series

2327 (2022) 012004

doi:10.1088/1742-6596/2327/1/012004

Novel Micro flow Sensor for Air Purge Method to Monitor the State of Charge of Lead Acid Battery

Yashwant Adhav¹, Dayaram Sonawane² and Chetankumar Patil³

- 1 Cummins College of Engineering for Women, Pune-411052, India
- 2 Department of Instrumentation and Control Engineering, College of Engineering, Pune-411005, India
- 3 Department of Instrumentation and Control Engineering, College of Engineering, Pune-411005, India

E-mail: yashwant.adhav@cumminscollege.in, dns.instru@coep.ac.in, cyp.instru@coep.ac.in

Abstract. The foremost aim of the present research study is to measure specific gravity of lead-acid batteries and further know batterys state-of-charge (SoC). In this article, air purge method is used to monitor the status of a battery; back differential pressure is measured using MPX4006 DP MEMS pressure sensor. In air purge method, it is essential to adjust the rate of bubbles in acid. This can be achieved by controlling the compressors speed or controlling the air flow by controllers. When air purge tubes are inserted through a batterys cap, it is difficult to observe bubbles produced in the acid as the battery is nontransparent. If the bubble rate is too slow, the system lowers the output signal and hence stops working. During the calibration of the instrument, air flow measurement through the pipe is of prime importance. In this method, FS1012 MEMS gas flow sensor is used to monitor the discharged air flow. FS1012 is based on the thermo-transfer principle. Compared to the resistive technique, this flow sensor consists of a thermopile for air flow sensing whose signal-noise ratio is exceptional. The output of the sensor is exponential; signal conditioning circuit has been designed to get linear output 0 to 3.3 V standard range. The amplified output of signal conditioning circuit is monitored using TM4C123GXL arm controller. FS1020 is first time proposed to monitor the air flow of a small air purge probe used to monitor the state of charge of a lead-acid battery. FS1020 ensures an ideal flow of the air bubbler system, which improves the performance of the battery charge monitoring system. Conventional flow sensors for example, rotameter cannot be used for very low flow measurement; they are costlier as well as bulky. The minimum flow required to produce sufficient bubbles in acid is 0.50 liter per minute (LPM) which is measured by FS 1012.

1. Introduction

The present research study mainly attempts to design a real-time measurement system for a specific gravity of acid of a lead-acid battery using an air purge tube that can be inserted in a small quantity of acid (the novelty is already patented [1]). Specific gravity directly indicates the percent of the charge in a battery. There are several methods to determine the state of the charge (SoC) of a battery, however, among them, the method based on specific gravity measurement techniques is more accurate, precise and valid [2]. At present, lead-acid batteries are still the most frequently utilized energy storage systems (ESS) [3][5]. These batteries, having a competitive price and high capacity, can transform energy into electrical energy. ESS can be driven from several batteries, namely fuelcell batteries, Li-ion batteries and lead-acid batteries.

Content from this work may be used under the terms of the Creative Commons Attribution 3.0 licence. Any further distribution of this work must maintain attribution to the author(s) and the title of the work, journal citation and DOI.

Conferences > 2021 5th International Confer... 2

Development of VOC Monitoring System for Newly Painted Buildings

Publisher: IEEE

Cite This

Shweta Wankhede; Anagha Panditrao All Authors

Full Text Views

Abstract









bstract	Abstract:	
	In Today's	
ument Sections		

Docu I. Introduction II. Related Work III. Experimentation IV. Observation Table V. Result and Discussion Show Full Outline ▼ Authors

's developing world with new houses and buildings which are constructed, a lot of paint is required for it, which leads to harmful emissions in the surroundings that is VOC. For instance, the construction of infrastructure is increasing day -by-day all around the world. Also, Multiple materials are required such as cement, concrete, bricks, and so on. However, to make it look like more alluring paint is required for this purpose, because nowadays, people are more attracted to charming things. Therefore, paints are used to make houses more attractive. In contrast, these paints release harmful toxic emissions in the surroundings that are VOCs. These toxic substances can cause long-term damage or acute. So, to prevent this problem we are planning to build a monitoring system which measures the harmful fumes in the newly painted buildings. This system is proposed for monitoring the VOC like Toluene, formaldehyde, benzene, and Methane. To measure these VOCs., we are using MS 1100. This sensor will sense the fumes and the output will be measured in parts per million which will be given for signal conditioning. The output of signal conditioning is given to Analog to Digital convertor (ADC) which converts analog output in the Digital form. The output will be displayed on the screen and if the range exceeds the specified limit, then the buzzer will turn ON. This prevents the person from entering the house or building. This way we can prevent health problems caused by these emissions

Figures References

Published in: 2021 5th International Conference on Information Systems and Computer Networks (ISCON)

Keywords Metrics

Date of Conference: 22-23 October 2021

Date Added to IEEE Xplore: 14 February 2022

▼ISBN Information:

Electronic ISBN:978-1-6654-0341-2 DVD ISBN:978-1-6654-0340-5

Print on Demand(PoD) ISBN:978-1-6654-4787-4

INSPEC Accession Number: 21649449

DOI: 10.1109/ISCON52037.2021.9702432

Publisher: IEEE

Conference Location: Mathura India



Publisher: IEEE





Sumedha Mujoo; Anjali Sharma; Kamini Gaikwad; Swati Madhe; Atul Joshi line; Subrahmanyam Sista; Mamta Khatape All Authors

101 Full Text Views









Abstract	Abstract:		
Document Sections		ditch irrigation, sprinkler system, and drip irrigation. The traditional s, waterlogging, soil deterioration, wastage of water and require	
I. Introduction	continuous human intervention leading to higher usage of electricity and uneven growth of plants. Introducing IoT solutions		
II. Literature Survey	enables precise crop watering and results in increased productivity with low maintenance, optimal use of resources, and enables future harm prediction. A new sophisticated approach minimizes the problem by connecting one mother/feeder pipe to		
III. System Details	various child pipes which in turn covers the entire area for watering. The IoT -enabled control valve boxes are mounted covering a range of half-kilometer area. The system is solar-operated without the requirement of an external battery that can		
IV. Implementation	sustain under unfavorable conditions.		
V. Results and Discussion	Published in: 2021 Asian Conference on Innovation in Technology (ASIANCON)		
Show Full Outline ▼			
Authors	Date of Conference: 27-29 August 2021	INSPEC Accession Number: 21202888	
Figures	Date Added to IEEE Xplore: 04 October 2021	DOI: 10.1109/ASIANCON51346.2021.9544988	
References	▼ ISBN Information:	Publisher: IEEE	
Keywords	Electronic ISBN:978-1-7281-8402-9 CD:978-1-7281-8400-5	Conference Location: PUNE, India	
Metrics	USB ISBN:978-1-7281-8401-2		
	Print on Demand(PoD) ISBN:978-1-7281-8403-6		

I. Introduction

Home > Computer Science > Computing & IT Security > Computing Technologies and Applications



Book

Computing Technologies and Applications

Paving Path Towards Society 5.0 Edited By Latesh Malik, Sandhya Arora, Urmila Shrawankar, Maya Ingle, Indu Bhagat

Edition 1st Edition First Published 2021

eBook Published 10 November 2021

Pub. Location New York

Imprint Chapman and Hall/CRC

DOI <u>https://doi.org/10.1201/9781003166702</u>

Pages 358

eBook ISBN 9781003166702 Subjects Computer Science



Share

66

ABSTRACT

Making use of digital technology for social care is a major responsibility of the computing domain. Social care services require attention for ease in social systems, e-farming, and automation, etc.

Thus, the book focuses on suggesting software solutions for supporting social issues, such as health care, learning about and monitoring for disabilities, and providing technical solutions for better living. Technology is enabling people to have access to advances so that they can have better health



ICT Analysis and Applications pp 299-305 | Cite as

STAT Simple Text Annotation Tool (STAT): Web-based Tool for Creating Training Data for spaCy Models

Darshita Kumar, Kshitija Choudhari, Pooja Patel, Shambhavi Pandey, Aparna Hajare & Shubham Jante

Conference paper | First Online: 07 January 2022

391 Accesses

Part of the Lecture Notes in Networks and Systems book series (LNNS, volume 314)









Creating Helm Charts to ease deployment of Enterprise Application and its related Services in Kubernetes

Publisher: IEEE Cite This

Shivani Gokhale; Reetika Poosarla; Sanjeevani Tikar; Swapnali Gunjawate; Aparna Hajare; Shilpa Deshpande; Sourabh Gupta; Kanchan K.... All Authors

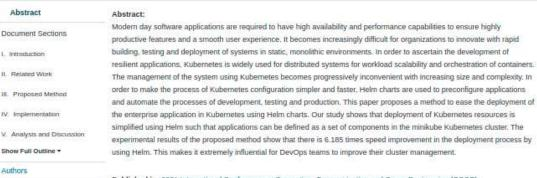
34 Text Views

Abstract

i. Introduction

Authors

Figures



Published in: 2021 International Conference on Computing, Communication and Green Engineering (CCGE)

Date of Conference: 23-25 September 2021. INSPEC Accession Number: 21763432 References

Date Added to IEEE Xplore: 24 May 2022 Keywords DOI: 10.1109/CCGE50943.2021.9776450

Published in: 2021 International Conference on Computing, Communication and Green Engineering (CCGE)

Date of Conference: 23-25 September 2021. INSPEC Accession Number: 21763432

Date Added to IEEE Xplore: 24 May 2022 DOI: 10.1109/CCGE50943.2021.9776450

▼ ISBN Information:

Electronic ISBN:978-1-6654-1509-5

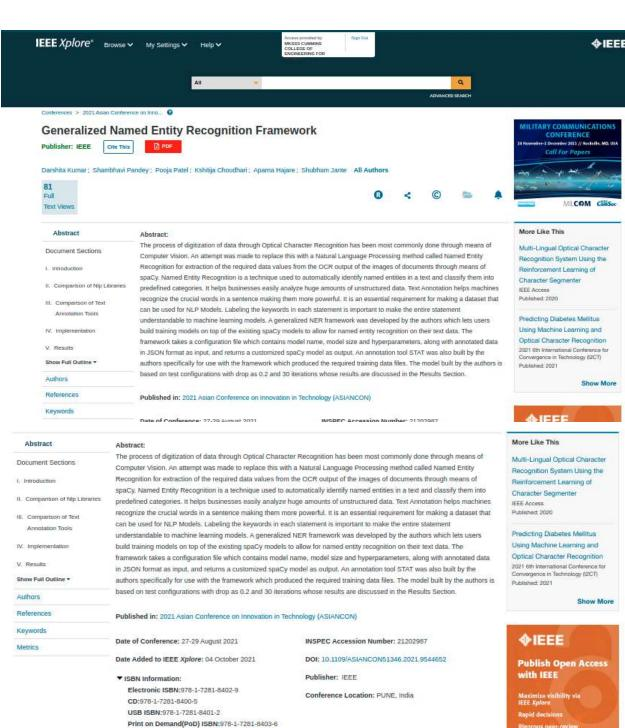
Print on Demand(PoD) ISBN:978-1-6654-3042-5

Publisher: IEEE

Conference Location: Pune, India

L introduction

A business' iT systems keep growing as their operations go on increasing. This becomes challenging when new features need to be added, changes have to be made or functions have to be scaled. The IT industry is constantly under great pressure to enhance agility as well as enable faster delivery of new functionality to the business domain. A specific focus of importance is the deployment of new or improved application programs at the immediate frequency that any digital transformation demands [1]. Using containers, complex programs with their configuration and deployment related dependencies are encapsulated and run in an isolated environment making applications portable, hence adopted in High Performance Computing (HPC) clusters [2], Containeruration is a type of virtualization of the operating system, by means of which applications can be executed in isolated. independent user spaces called containers, while usred operating system (OS) (3). Containenzation provides the benefits of Increa-Sign in to Continue Reading mple and fast deployment, enhanced productivity and improved security. Kubernetes a




Sign in to Continue Reading

Manually uploading data from physical docur

Authors

References Keywords






DATA SCIENCE

TECHNIQUES AND INTELLIGENT APPLICATIONS

Patters Vijay Chaves, Parkstin N Mahalle. Ramifundra Mangralkar and Idongsiar Williams





T&F eBooks ∨

Search for keywords, authors, titles, ISBN

Advanced Sea

About Us Subjects Browse Products Request a trial Librarian Resources What's New!

Home > Computer Science > Computer Science (General) > Data Science > Low-Resource Language Document Summarization:



Chapter

Low-Resource Language Document Summarization: A Challenge

By Pranjali Deshpande, Sunita Jahirabadkar

Book Data Science

Edition 1st Edition

First Published 2022

Imprint Chapman and Hall/CRC

Pages 5

eBook ISBN 9781003283249



Share



HOME NEWSLETTER BOOKSY INFORMATIONY CONFERENCESY FAQSY CONTA



Searching them 1994, 1994, 2001 and Authorithms


Search





Search in: @ Books () Book Series

Hame > Human-Computer Interaction and Beyond: Advances Towards Smart and Interconnected Environments (Part 1)



VIEW SAMPLE

Editors: Nirmalya Thakur, B.D. Parameshachari.

Human-Computer Interaction and Beyond: Advances Towards Smart and Interconnected Environments (Part 1)

eBook: US \$59 SPECIAL OFFER (PDF + PRINTED COPY): US \$100

Printed Copy: US \$71

Library License: US \$236 ISBN: 978-981-4998-82-0 (Print)

ISBN: 978-981-4998-81-9 (Online) Year of Publication: 2021

DOI:10.2174/97898149988191210101

Rate This Book

Human-Computer Interaction and Beyond: Advances Towards Smart and

Interconnected Environments is a 2-part book set which presents discoveries, innovative ideas, concepts, practical solutions, and novel applications of Human-Computer interaction (HCI) and related disciplines such as artificial intelligence, machine learning, data mining, computer vision, and natural language processing. The book provides readers with information about HCI trends which are shaping the future of smart, interconnected urban and industrial environments. Contributions are authored by experts and scientists in the field of HCI and its interrelated disciplines from 8 different countries - Chile, China, Croatia, India, Iran, Malaysia, Peru, and South Korea.

The chapters of this volume present novel and state of the art research works conducted at the intersection of HCI aimed at developing trust, increasing user acceptance, augmenting user performance, and fostering human-technology partnerships. Chapters cover usability testing in digital healthcare systems, user experience testing of handicapped children and assistive technologies for visually impaired users and a gamified user experience design for learning. The volume also presents a review of twitter usability testing among indian users, along with specific cases of arthritis diagnostic systems, meteorological draught analysis and the role of EUPS in improving GUI design to improve the user experience.

Human-Computer Interaction and Beyond: Advances Towards Smart and

Interconnected Environments is an informative reference for scientists, researchers, and developers in both academia and industry who wish to learn, design, implement, and apply these emerging technologies in HCI in different sectors, with the goal of realizing futuristic technology-driven living and functional smart cities and environments.



Human-Computer Interaction and Beyond: Advances Towards Smart and Interconnected Environments (Part I)

A Survey of Approaches for Facilitating Rich User Experience in Healthcare Domain

Author(s): Pranjali Deshpande and Chhaya S. Gosavi *.

Pp: 1-8 (8)

Doi: 10.2174/9789814998819121010003



* (Excluding Mailing and Handling)

Back Book Details >>

Abstract

HCl is a discipline concerned with designing, evaluating, and implementing interactive systems for human use. HCl focuses on the fact that "people should come first." The healthcare industry has more rapid influence and development with HCl in recent days. Healthcare systems with improved HCl would benefit the industry in terms of quality of service and throughput. In the healthcare domain, the Interaction possibilities are spread in a broad spectrum, i.e., from tangible interfaces to wearable and implanted devices. The survey of the diverse device interactions in various healthcare systems from technological aspects is a significant area of research, useful to the medical fraternity and ordinary people. The presented survey will open up the doors for exploring novel approaches related to the rich User Experience in the healthcare domain for the benefit of society.

Keywords: Artificial Intelligent, DSS, Embodiment, HCl, Health Care, ICT, Implanted devices, Literature Review, Medical Services, Mobile Applications, Multidisciplinary, NLG, PRO, Quality Parameters, SHT, Tangible Interfaces, Ubiquitous Computing, User Experience, Voice Assistants, Wearable devices.



Free standard shipping on all orders









Search by keywords, subject, or ISBN



Mid-Year Sale • 20% Off • Shop Now



Cloud Computing Technologies for Smart Agriculture and Healthcare

Edited By Urmila Shrawankar, Latesh Malik, Sandhya Arora Copyright Year 2022

ISBN 9781032068039

Published December 29, 2021 by Chapman and Hall/CRC 336 Pages 167 B/W Illustrations

- **Q** Request Inspection Copy
- > Available on Taylor & Francis eBooks
- Preview this title

FREE Standard Shipping

Format	Quantity
Hardback	
SAVE \$36.00	was \$180.00 USD \$ 1 44. 00



Search $Q \not \models Login$



<u>Proceedings of Second International Conference on Sustainable Expert</u> <u>Systems pp</u> 893–906

Review on Log-Based Anomaly Detection Techniques

<u>Pooja Raut, Akanksha Mishra</u> ⊆, <u>Shreya Rao</u>, <u>Saloni Kawoor</u>, <u>Sushila Shelke</u>, <u>Mahendra Deore</u> & <u>Vivek Kumar</u>

Conference paper | First Online: 26 February 2022

220 Accesses

Part of the <u>Lecture Notes in Networks and Systems</u> book series (LNNS,volume 351)

Abstract

Right from the operating system to the actual application, every part of a system produces logs on an everyday basis. Instead of just purging these files, smart algorithms can be deployed to extract meaningful information from these logs to identify anomalies in the system. Considering the volume and frequency of log data produced, manual analysis can be a tedious task, especially when the file runs into gigabytes. This paper aims to comprehensively compare and contrast the various methods that have been proposed for anomaly detection (AD) using logs. The

Singapore. https://doi.org/10.1007/978-981-16-7657-

4_72

<u>.RIS ★ .ENW ★ .BIB ↓</u>

DOI

https://doi.org/10.1007/978-981-16-7657-4_72

Published Publisher Name Print ISBN

26 February 2022 Springer, 978-981-16-7656-

Singapore 7

Online ISBN eBook Packages

978-981-16-7657- Intelligent

4 <u>Technologies and</u>

Robotics

<u>Intelligent</u>

Technologies and

Robotics (R0)

Not logged in - 103.175.170.2

Not affiliated

SPRINGER NATURE

© 2022 Springer Nature Switzerland AG. Part of Springer Nature.



Financial Forecasting of Stock Market Using Sentiment Analysis and Data Analytics

<u>Dipashree Patil</u> ✓, <u>Shivani Patil</u>, <u>Shreya Patil</u> & <u>Sandhya Arora</u>

Conference paper | First Online: 17 December 2021

449 Accesses

Part of the Lecture Notes in Networks and Systems book series (LNNS, volume 334)

Abstract

The stock market prediction is the focus of many research works. State of art methodologies for stock prediction uses historical stock indices. News headlines, social media mentionings, and official reports influence stock market movements remarkably. The aim of this paper is to combine traditional data analytics methodologies and sentiment analysis to forecast the stock market trends. Along with machine learning classifiers we move one step forward and propose a system using deep learning methodologies and correlation of both the textual and numerical data analysis. We present the research done on prediction on stock trends using natural language processing. We further enhance the predictive model by integrating a sentiment analysis module on textual data to correlate the public sentiment of stock prices with the market trends. The experiments performed on real-world datasets conclude that Support Vector Machine (SVM), Random Forest Classifier, and Decision Tree Classifier performed well with more than 90% accuracy. For deep learning models, LSTM showed the highest accuracy (92%) followed by bidirectional RNN, deep CNN, shallow RNN neural networks. Our analysis shows that deep learning can be applied efficiently for stock market sentiment analysis, and the LSTM model is proven to be best performing on the textual data under study.




Editor information

Rights and permissions

Copyright information

About this paper



Classification of Handwritten Indic Scripts Using Deep Learning

Aaditree Jaisswal, Prachi Ghalsasi, Aabha Jain, Misha Batra & Sandhya Arora

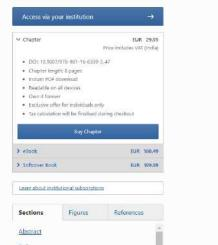
Conference paper | First Online; 03 January 2022

374 Arresse

Part of the Lecture Notes in Networks and Systems book series (LNNS, volume 333)

Abetrac

Old handwritten documents written in regional languages are difficult to interpret. It is also hard to identify the script that the characters are conforming to. Script recognition is an integral part of researching the anthropology of a region and understanding its geography and culture. Current research in handwritten script recognition focuses on character level recognition of at most two or three languages. It is also a lot harder to identify scripts in Indian languages due to the similarity between their characters. The aim of this paper is to be able to create a deep learning model that can classify up to twelve different languages, at document level and display the output based on the result by performing line-level segmentation, followed by word-level segmentation and finally with character recognition of the document.



" ERP-Bentham Publisher"

Cover page



HOME NEWSLETTER


BOOKS~

INFORMATION~

CONFERENCES >

FAQ5~

CONTACT



Advances Towards Smart and Interconnected Environments (Part II)

eBook: US \$59 SPECIAL OFFER (PDF + PRINTED COPY): US \$100

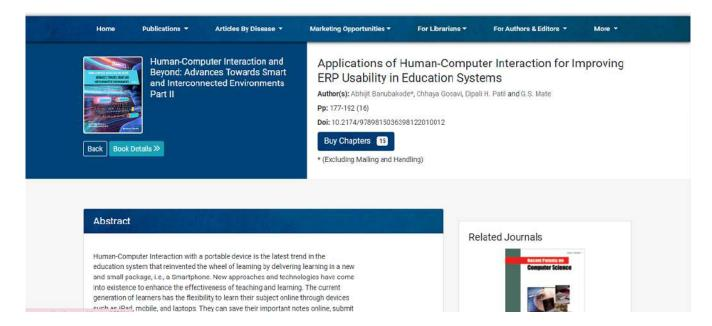
Printed Copy: US \$71 Library License: US \$236 ISBN: 978-981-5036-40-4 (Print) ISBN: 978-981-5036-99-8 (Online) Year of Publication: 2022 DOI:10.2174/97898150363981220101

Rate This Book

Human-Computer Interaction and Beyond: Advances Towards Smart and Interconnected Environments is a 2-part book set which presents discoveries, innovative ideas, concepts, practical solutions, and novel applications of Human Computer interaction (HCI) and related disciplines such as artificial Intelligence, machine learning, data mining, computer vision, and natural language processing. The book provides readers with information about HCI trends which are shaping the future of smart, interconnected urban and industrial environments.

This is the second of the two volumes of the edited books. The chapters of this volume cover

Content page



CHAPTER 9

Applications of Human-Computer Interaction for Improving ERP Usability in Education Systems

Abhijit Banubakode^{1,*}, Chhaya Gosavi¹, Dipali H. Patil¹ and G.S. Mate¹

MET Institute of Computer Science Bandra(W), Mumbat, Cummins College of Engineering for Women, Pune, JSPM's Rajarshi Shahu College of Engg. Pune, India

Abstract: Human-Computer Interaction with a portable device is the latest trend in the education system that reinvented the wheel of learning by delivering learning in a new and small package, i.e., a Smartphone. New approaches and technologies have come into existence to enhance the effectiveness of teaching and learning. The current generation of learners has the flexibility to learn their subject online through devices such as iPad, mobile, and Inptops. They can save their important notes online, submit their assignments, and perform numerous tasks daily. For academic purposes, Enterprise Resource Planning (ERP) saves time and reduces paperwork. It was also used to disseminate information to students for tasks such as sharing pre-post reading materials, assignments, mock tests, case study or other teaching resources. This research is based on mobile learning applications, i.e., Enterprise Resource Planning (ERP), and their usage among students in education and academic staff at the college and institutions. This research aims to use ERP software and identify if it is currently being used to enhance or upgrade the level of the education system for students and check whether it supports e-learning in the institutes. The Research analysis of the ERP software is performed by collecting data across Educational institutions. The results of the research share the module-wise details of ERP usage in education.

Keywords: Academic, Business, College students, Enterprise systems, ERP, ERP education, ERP implementation, HEI, Implementation model, Learning ERP, MET, Modules, Navigation systems, Online learning, Online learning, Questionnaires, Research methodology, Software, System evaluation, Staff, Usability.

INTRODUCTION

Over the past few decades, the influence of technology upon children and education has been immense. There are many applications available in Appstore;

Nirmalya Thakur and Parameshachari B.D. (Eds) All rights reserved-0 2021 Bentham Science Publishers

Corresponding wether Abbijli Banahekode: Mumbei Educational Trust, Bhajbal Knowledge City, Bandra Reclamation, Bandra (West), Mambai, India, Tel: +912226440446; Femail: principal: les@met.edu

2021-22

"Helmet Detection-Bentham Publisher"

Cover page



HOME

NEWSLETTER


BOOKS~

INFORMATION~

CONFERENCES >

FAQ5~

CONTACT



Advances Towards Smart and Interconnected Environments (Part II)

eBook: US \$59 SPECIAL OFFER (PDF + PRINTED COPY): US \$100

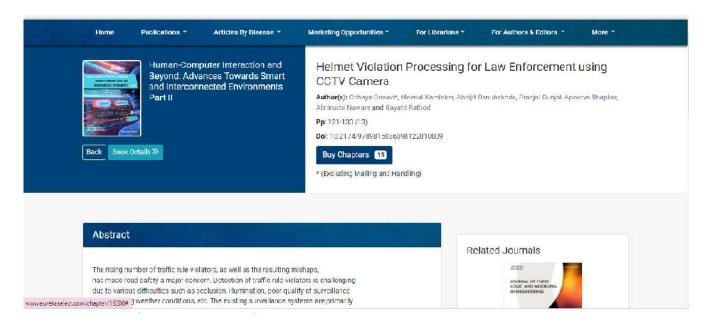
Printed Copy: US \$71 Library License: US \$236 ISBN: 978-981-5036-40-4 (Print) ISBN: 978-981-5036-30-9 (Online) Year of Publication: 2022 DOI:10.2174/97898150363981220101

Rate This Book

Human-Computer Interaction and Beyond: Advances Towards Smart and Interconnected Environments is a 2-part book set which presents discoveries. Innovative ideas, concepts, practical solutions, and novel applications of Human Computer Interaction (HCI) and related disciplines such as artificial Intelligence, machine learning, data mining, computer vision, and natural language processing. The book provides readers with information about HCI trends which are shaping the future of smart, interconnected urban and industrial environments.

This is the second of the two volumes of the edited books. The chapters of this volume cover

Content page



Helmet Violation Processing for Law Enforcement using CCTV Camera

Chhaya Gosavi^{1,*}, Meenal Kamlakar¹, Abhijit Banubakode², Pranjal Gunjal¹, Apoorva Bhapkar¹, Abhiruchi Naware¹ and Gayatri Rathod¹

1 Cummins College of Engineering for Women, Karvenagar, Pune, India

Abstract: The rising number of traffic rule violators, as well as the resulting mishaps, has made road safety a major concern. Detection of traffic rule violators is challenging due to various difficulties such as occlasion, illumination, poor quality of surveillance video, varying weather conditions, etc. The existing surveillance systems are primarily dependent on the performance of human operators who are unrealistically expected to simultaneously watch many screens that show streams captured by different cameras. The task of these operators is becoming more difficult as the number of simultaneous video streams to watch increases. It is well-known that after twenty minutes of continuous work, the operator's attention degrades significantly. Thus, there is a need for an automatic detection system. This research aims to increase the installations of new cameras covering more areas. It will help overcome all the difficulties mentioned above and ensure motorcyclists' detection without helmets using the CCTV cameras' footage and machine learning algorithms. It will help law enforcement by police and eventually change the risk behaviors of motorcyclists. Consequently, the number of accidents and their severity will reduce.

Keywords: Avoid Accident, CCTV, Classification, CNN, CPR, Desktop application, Frames, Helmet Detection, Law Enforcement, License-plate Recognition, Machine Learning, Noise removal, Object detection, Object localization, Preprocessing, Segmentation, Surveillance, SVM, Traffic Rule, Video.

INTRODUCTION

Traffic rules are designed for the safety of people on the road. The government of every country plans traffic rules and regulations and applies them to the people of that country to make the transportation system better. This is in the best interest of

Nirmalya Thakur and Parameshachari B.D. (Eds) All rights reserved=D 2021 Bentham Science Publishers

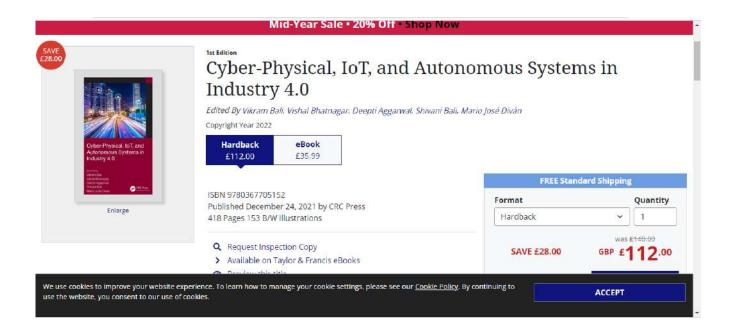
126

¹ MET Institute of Computer Science Bandra (W), Mumbai, Maharashtra, India

^{*} Corresponding author Chhaya Gouwi: MKSSS's Cummins College of Engineering for Women, Karvenagar, Pene 411052, Maharashtra, India; E-mail: chhaya gosavi@cumminscollege in

2021-22 "Watermarking-CRC"

Cover page



Content page

Book Description

Table of Contents

Editor(s)

Table of Contents

1. Cyber Systems And Security In Industry 4.0. 2. A Demand Response Program For Social Welfare Maximization In The Context Of Indian Smart Grid. 3. Cloud Computing Security Framework Based On Shared Responsibility Models. 4. Performance Analysis Of Hypervisor And Container-Based Migration Technique For Cloud Virtualization, 5. Segmentation of Fine-Grained Iron Ore Using Deep Learning and the Internet of Things Segmentation of Fine-Grained Iron Ore, 6. Amalgamation Of Blockchain Technology And Cloud Computing For A Secure And More Adaptable Cloud. 7. Cloud, Edge And Fog Computing: Trends And Case Studies. 8. Progression In Cyber Security Concerns For Learning Management System: Analyzing The Role Of Participants. 9. A Security Model For Cloud Computing Based E-Governance Applications, 10. Automatic Time And Motion Study Using Deep Learning. 11. Integrating IOT for Industry. 12. Impact Of Deep Learning And Machine Learning In Industry 4.0. 13. IOT Applications In Research Domains. 14. Spatio-Temporal Model For Analysis And Classification Of Soil Using IOT. 15. Autonomous Vehicles. 16. A Meta-Learning Approach For Algorithm Selection For Capacitated Vehicle Routing Problem. 17. Early Detection Of Autism Disorder using Predictive Analysis. 18. Computing Technologies For Prognosticating Emanation Of Carbon Using Arima Model. 19. DWT And SVT Based Robust Watermarking Using

Related Subjects

- > Manufacturing & Processing
- Industrial Engineering & Manufacturing
- > Intelligent Systems
- Machine Learning
- > Data Mining and Knowledge Discovery
- > Intelligent Systems
- > Data Preparation & Mining
- > Intelligent Systems

19 DWT and SVD-Based Robust Watermarking Using Differential Evolution with Adaptive Optimization

Meenal Kamlakar, Chhaya Gosavi, Vaidehee Salunkhe, Priyanka Bagul, Aishwarya Keskar, and Shweta Barge Cummins College of Engineering for Women, Pune

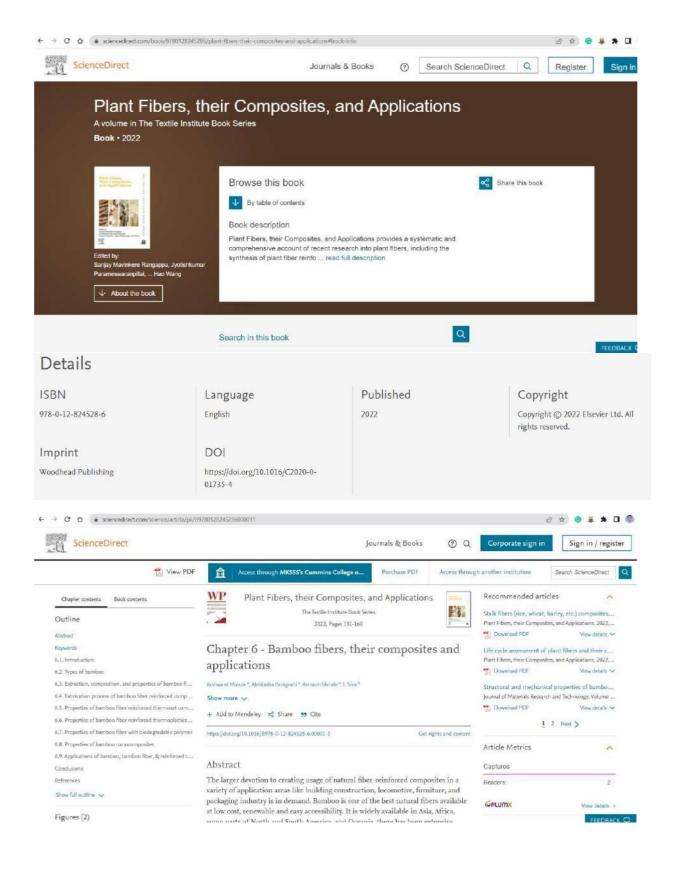
CONTENTS

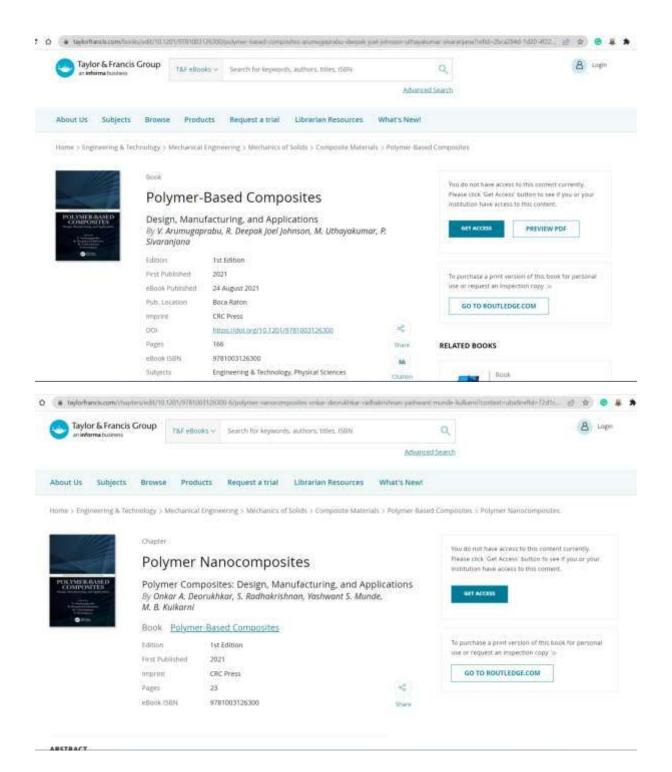
19.1	Introduction to Digital Watermarking	297	
19.2			
19.3		298	
	19.3.1 Discrete Wavelet Transform (DWT)	298	
		298	
	19.3.3 Differential Evolution (DE)	300	
	19.3.4 Embedding Algorithm	301	
	19.3.5 Extraction Algorithm	302	
19.4	Results	303	
	19.4.1 Imperceptibility Analysis	304	
	19.4.2 Robustness Analysis	305	
19.5	Concluding Remarks	309	
Dafar	ancas	310	

19.1 INTRODUCTION TO DIGITAL WATERMARKING

The security of digital media on the Internet is extremely important as it is very easy nowadays to duplicate, manipulate, and distribute digital information without any loss in quality. This creates problems regarding the authentication of ownership rights. Digital watermarking is a solution for this issue. It can be interpreted as embedding ownership information in the host multimedia data. A digital watermark has three properties: robustness, imperceptibility, and security. However, there is a

DOI: 10.1201/9781003146711-19





6 Polymer Nanocomposites Polymer Composites: Design, Manufacturing, and Applications

Onkar A. Deorukhkar

Dr. Vishwanath Karad MIT World Peace University

S. Radhakrishnan

Dr. Vishwanath Karad MIT World Peace University

Yashwant S. Munde

MKSSS's Cummins College of Engineering for Women

M. B. Kulkarni

Dr. Vishwanath Karad MIT World Peace University

CONTENTS

6.1	Introd	duction		
6.2	Three	Categories of Nano-reinforcement	75	
	6.2.1	Nanoparticles	75	
	6.2.2	Layered Platelet Materials	76	
6.3	Nanoc	composite Types	77	
	6.3.1	Polymer-Based Matrices	77	
		6.3.1.1 Thermoplastic Polymers	77	
		6.3.1.2 Thermosetting Polymer Matrices	77	
		6.3.1.3 Polymer Matrices and their Applicability	78	
		6.3.1.4 Polymer-nonmetallic Nanocomposites	80	
6.4	Nanocomposites Processing		81	
	6.4.1	Intercalation of the Polymer	81	
		Direct Mixing		
	6.4.3	In-situ Polymerization	82	
	6.4.4	Solution Mixing	82	
	6.4.5	Processing of In-situ Particles	82	

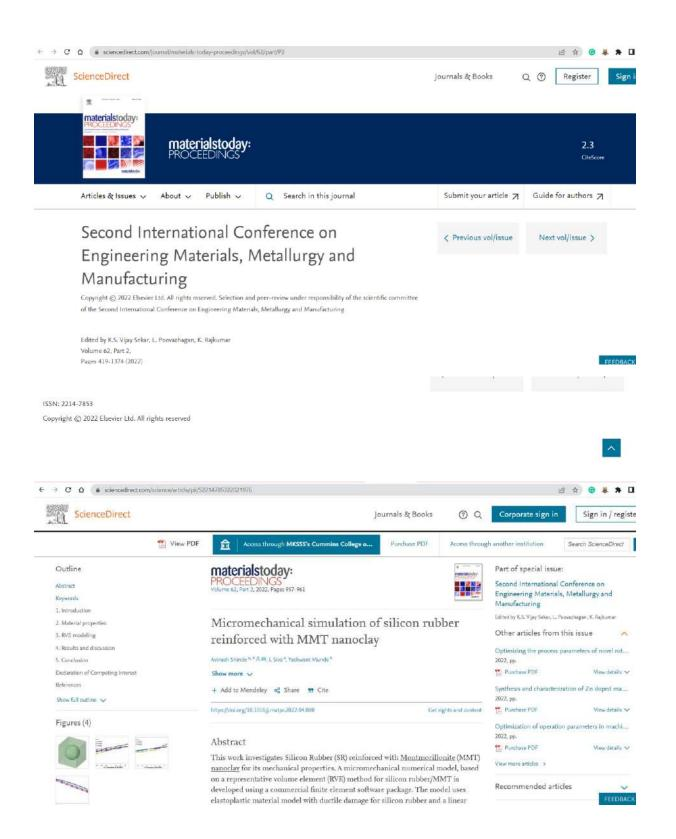
	6.4.6	Wet Chemical Processing	83		
	6.4.7	Thermoplastic Processing	83		
	6.4.8	Common Processing Methods	83		
6.5	Advantages and Disadvantages		84		
6.6	Applications		85		
	6.6.1	Gas Barriers Properties (For Plastic Bottles, Packaging, and			
		Sports Goods)	86		
	6.6.2	Energy Storage Systems and Sensors	86		
	6.6.3	Membranes and Optical Glass	87		
	6.6.4	Electronics and Automobile Sectors	87		
	6.6.5	Coating Materials	87		
	6.6.6	Biomedical Sectors	87		
6.7	Conclusions				
Refe	References				


6.1 INTRODUCTION

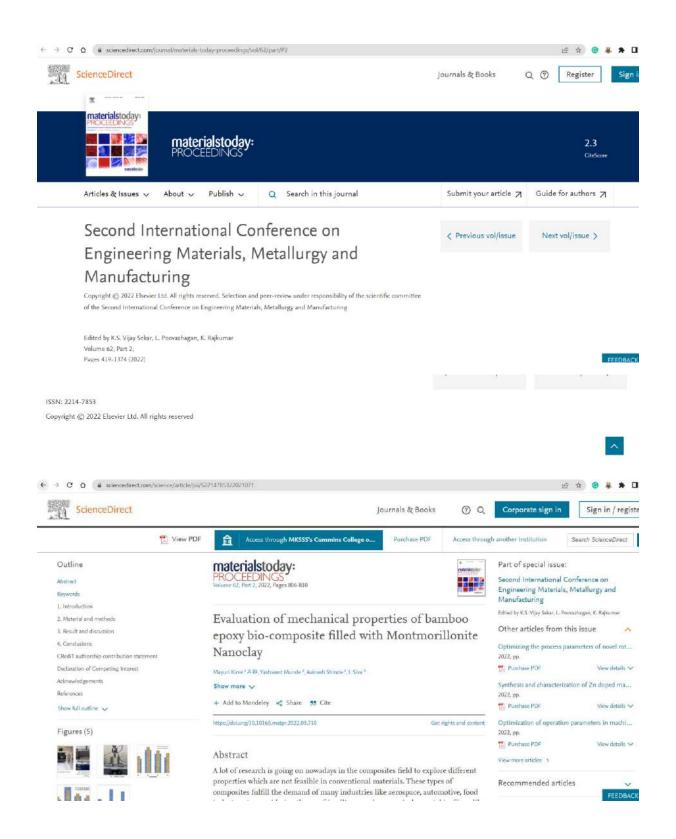
Nanocomposites are materials of the 21st century having a yearly development rate of 25% due to their multifunctional capacities with remarkable design and properties. Polymer nanocomposites (PNs) are characterized as a blend of two or more materials, where the matrix is a polymer and the dispersed stage has at any rate one measurement lesser than 100 nm [1]. PNs comprise a polymeric material (*viz.* thermosets, elastomers, and thermoplastics) and a reinforcing nanoscale material.

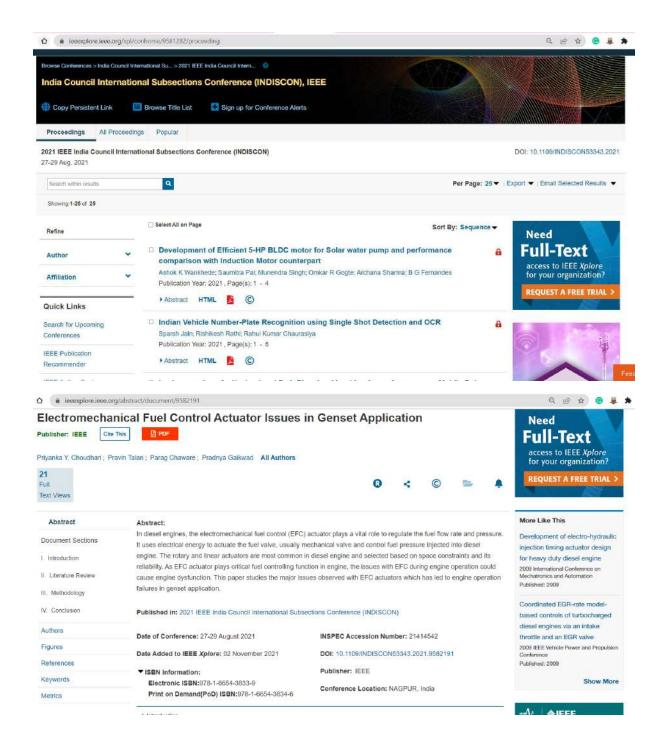
Nanoparticles have at least one measurement at nanometer scale. PNs show main enhancements in gas obstruction mechanical properties, fire retardancy properties, and good strength. Nanomaterials can be grouped into nanostructured materials and nanoparticle materials. Typically, it refers to dense mass materials made of agglomerates, with grain sizes in the nanometer size range, though the last are generally dispersed nanoparticles. The nanometer size covers a wide range from 1 nm to as extensive as 100–200 nm. To recognize nanomaterials from mass, it is critical to show one of kind properties of nanomaterials and their effects in science and innovation.

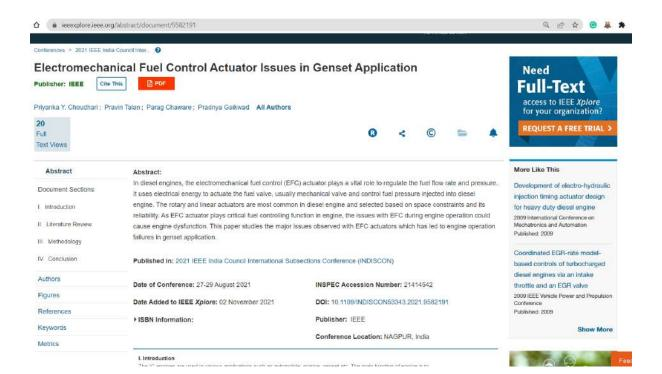
The use of inorganic nanoparticles as additives into polymer frameworks has brought made PNs multifunctional, high-performance polymers compared to customary filled polymeric materials. The transformation of these new materials will empower the circumvention of characteristic material performance by attaining new properties and using distinctive synergies among materials. This is only possible when the length size of morphology and the essential material science-related properties match well. Multifunctional highlights owing to PNs comprise enhanced thermal resistance and flame resistance, charge dissipation, moisture resistance, chemical resistance, and decreased permeability. In the course of modification of the additives at the nanoscale stage, one can improve properties of chosen polymer frameworks to surpass the necessities of business, military,

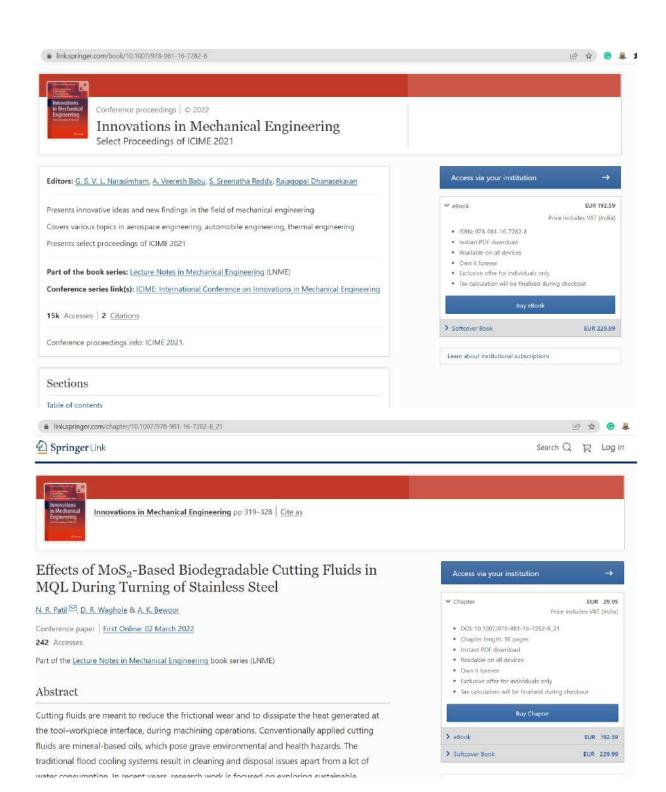












Conferences > 2021 IEEE Pune Section Intern...

Effect of Hyperparameters on Backpropagation



Aaditree Jaisswal; Anjali Naik All Authors

Full Text Views











Abstract	Abstract:				
Document Sections	In machine learning algorithms, parameters and hy-perparameters are important properties in the training process. Parame are modified through machine learning algorithms while hyperparameters are the parameters that are adjusted manually to				
I. Introduction	achieve the desired accuracy and increase efficiency. In neural networks, weights are parameters while hyper-parameters				
II. Literature Review	include layer size, momentum, learning rate, acti-vation function family, weight initialization and normalization scheme for injudata. Multi-layer feed-forward Backpropagation neural network (BPN) has been used to solve a variety of classification				
III. Hyperparameters	Hyperparameters problems as it can map "any" input-output mapping and classify linearly inseparable data. The research work presented in paper gives a detailed description of BPN and explains various hyper-mutates for BPN. The paper describes the				
IV. Methodology	implementation of BPN, experimentation and analysis with hyperparameters like weight initialization and learning.				
V. Result and Discussion	Published in: 2021 IEEE Pune Section International Conference (PuneCon)				
Show Full Outline ▼					
Authors	Date of Conference: 16-19 December 2021	INSPEC Accession Number: 21703019			
Figures	Date Added to IEEE Xplore: 31 January 2022	DOI: 10.1109/PuneCon52575.2021.9686489			
References	▼ ISBN Information:	Publisher: IEEE			
Keywords	Electronic ISBN:978-1-6654-4479-8 USB ISBN:978-1-6654-4478-1	Conference Location: Pune, India			
Metrics	Print on Demand(PoD) ISBN:978-1-6654-4480-4				

Backpropagation (BPN) is a multi-layer feed-forward neural network which can theoretically perform "any" input-output mapping and can learn to solve linearly inseparable problems. The learning in RBN is the came as that for a perceptron and based on gradient descent where the function is differentiat:

Sign in to Continue Reading it -layer network is propagated back to the

https://ieeexplore.ieee.org/document/264308/